



The Ridgeline is stacked with power and agility to turn any trip into an adventure, whether you're forging a mountain byway or cruising down the open highway.

- Ultimate Power

   Powerful 3.5-liter, i-VTEC® V-6 engine

   6-speed automatic transmission

   280 hp¹ and 262 lb-ft of torque¹

   25-mpg highway rating\*

Ridgeline AWD RTL-T shown in Lunar Silver Metallic with accessory roof rails and running boards.

Honda reminds you to properly secure cargo items.
\*18 city/25 highway/21 combined mpg rating for AWD
models. Based on 2019 EPA mileage ratings. Use for
comparison purposes only. Your mileage will vary
depending on how you drive and maintain your vehicle,
driving acquitions and other factor.





Ridgeline dominates the road with a smooth ride, incredibly sharp handling and a spacious cargo bed for all your gear.\*

Ridgeline RTL-E shown in Modern Steel Metallic with accessory cargo net. Opposite page: Ridgeline AWD RTL-T shown in Lunar Silver Metallic with accessory roof rails and running boards.

\*Honda reminds you to properly secure cargo items.




Tackle virtually any terrain with the push of a button.

Ascend a sandy hill. Drive up a snowy mountain pass. Navigate a rain-soaked dirt road. Nothing intimidates the Ridgeline driver's confidence.

- Intelligent Traction Management
   Fully independent multi-link rear suspension
   Rigid lightweight unibody design
   Available intelligent Variable Torque Management™ AWD System

†Snow mode only on 2WD models. Snow, Mud and Sand modes on AWD models.



We didn't set out to build a typical pickup truck. Instead, we designed a capable pickup that could only come from Honda, the stylish yet smart Ridgeline. With a roomy five-passenger cabin and the most passenger volume in its class, it surpasses standard in every way.

Ridgeline RTL-E shown in Modern Steel Metallic with Black Leather.

Honda reminds you to properly secure cargo items.

- Smart Features

   Dual-action tailgate

   Lockable In-Bed Trunk®

   Truck-bed power outlet\*

   Truck-bed audio system\*
- \*Available feature. Please refer to specs for actual trim application.





Ridgeline RTL-E shown with Gray Leather.




The Ridgeline is thoughtfully crafted to provide a unique, modern truck experience. Its spacious, comfortable cabin is complemented with upscale amenities and an array of available technologies at your fingertips.

- Intuitive Interior
   Remote engine start\*
   Tri-zone automatic climate control system\*
   Android Auto<sup>™2</sup> integration\*
   Apple CarPlay<sup>™3</sup> integration\*
   Heated steering wheel\*

\*Available feature. Please refer to specs for actual trim application.

Ridgeline RTL-E shown with Gray Leather.



Innovation in the Ridgeline goes way beyond the cabin. Each element pushes the limit of what a truck can do to advance its function and expand your possibilities.

- Truck-Bed Audio System\*
   Six exciters in the truck bed walls allow for maximum sound
- Bluetooth®4 compatible
- Control from your smartphone<sup>†</sup>
- \*Available feature. Please refer to specs for actual trim application.

#### In-Bed Trunk

- Only pickup with a lockable trunk
   7.3 cubic feet of secure storage<sup>5</sup>
- Use as a cooler or to stow your dirty gear
- Drain plug for quick water removal and easy cleaning

#### **Dual-Action Tailgate**

- Easy access to the In-Bed Trunk

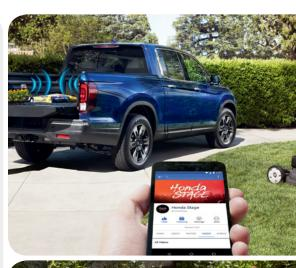
- Open tailgate to the side or straight down
  No protruding wheelwells
  Haul large, flat items like sheets of plywood\*\*

#### Maximum Versatility

- 60/40 split lift-up rear seat with underseat storage
  8 heavy-duty truck bed tie-down cleats rated up to 350 lbs
  Multi-functional center console storage
  12-volt power outlets in the front and center consoles

Ridgeline RTL-E shown in Obsidian Blue Pearl.

Nexus 5X is not included. †Drive responsibly. Some state laws prohibit the operation of handheld electronic devices while operating a vehicle. For safety reasons, always launch your audio application or perform any other operation on your phone or audio device only when the vehicle is safely parked. \*\*Honda reminds you to properly secure cargo items.









## Expand your view.

Open your eyes. The Ridgeline is equipped to take you places you've never seen. Head out for an adventurous mountain trek or a cross-country escape. Along the way, the modern Ridgeline is always looking out for you, with innovations to improve stability, handling and visibility.

# Technology Inside and Out • Multi-angle rearview camera<sup>6</sup> • Honda LaneWatch<sup>™7\*</sup>

- LED low-beam headlights\*
   Blind Spot Information System (BSI)<sup>8</sup> with Cross Traffic Monitor<sup>8</sup>\*

\*Available feature. Please refer to specs for actual trim application.

Opposite page: Ridgeline AWD RTL-T shown in Lunar Silver Metallic with accessory roof rails.

Honda reminds you to properly secure cargo items.











Even the most attentive of drivers can miss things. That's why the Ridgeline is equipped with available Honda Sensing,® a full suite of safety and driver-assistive technologies designed to assist and help protect you and your passengers.

Ridgeline RTL-E shown in Deep Scarlet Pearl.

Opposite page: Ridgeline RTL-E shown in Lunar Silver Metallic.

Collision Mitigation Braking System™ (CMBS™)°
CMBS can help bring your Ridgeline to a stop by automatically applying brake pressure when the system determines that a frontal collision is unavoidable.\*

Road Departure Mitigation System (RDM)<sup>10</sup> (upper image) RDM can determine if you cross over detected lanes without signaling, can provide steering assistance to help you return to your lane or provide braking to help keep from leaving the roadway entirely.\*

Lane Keeping Assist System (LKAS)<sup>11</sup> (lower image)
With your hands on the steering wheel, long highway drives are easier with
LKAS, which subtly adjusts steering to help keep the Ridgeline centered in a detected lane.\*

## Adaptive Cruise Control (ACC)12

ACC helps you maintain a set following interval behind detected vehicles for highway driving.\*





#### **Premium Black Edition**

What happens when you take a sophisticated pickup and give it special features and finishing touches? You get the super-sleek Ridgeline Black Edition. It just might be the most refined pickup ever.

### Exclusive black and red highlights.

Sharp, glossy details and unique lighting distinguish this already impressive truck.

- Perforated black leather-trimmed seats with red under-fabric and red stitching
- Red backlighting on the Display Audio touch-screen
- Gloss black finish on wheels, window trim and grille
- Red interior ambient LED lighting in footwells, door pulls and center front beverage holder







## Accessorize your Honda.

Manufactured to the same strict standards as Honda vehicles, Honda Genuine Accessories are the perfect way to personalize and protect your vehicle. Please see your Honda dealer for details and a complete list of accessories.

#### Featured Honda Ridgeline Genuine Accessories

All-Season Floor Mats Bed Extender Crossbars Towing Kit 18-Inch Machine-Finished Alloy Wheels Sport Grille In-Bed Cargo Net Body Side Molding Hard Tonneau Cover Roof Rails Running Boards Illuminated Door Sill Trim Rear Underseat Storage System Cargo Tray Splash Guards Fender Flares Hood Air Deflector







Financial Services Whether you buy or lease a Honda vehicle, Honda Financial Services can assist you with the process. Please ask your dealer which lease or purchase play best suits your peeds

Care

Honda Care\* is an affordable, comprehensive vehicle and travel protection plan backed by Honda reliability, service and parts. Please see your Honda dealer for details.

All 2019 Honda vehicles - and any Honda Genuine Accessories installed at the time of vehicle purchase - are covered by a 3-year/36,000-mile limited warranty.<sup>13</sup> Plus, Honda cars and trucks are covered by a 5-year/60,000-mile Limited Powertrain Warranty,<sup>13</sup> too. For more information or assistance, see your Honda dealer or please give us a call at 1-800-33-Honda.

24-hour emergency road service is available to you in the United States, Puerto Rico and Canada throughout your 3-year/36,000-mile limited warranty term. Services include jump-starting, flat tire and lockout assistance, towing, and more (limitations apply). Call 1-866-864-5211.

1280 hp @ 6000 rpm, 262 lb.ft @ 4700 rpm (SAE net). <sup>2</sup> Android and Android Auto are trademarks of Google Inc. <sup>3</sup> Apple CarPlay is a trademark of Apple Inc. <sup>4</sup> The Bluerooth® word mark and logos are owned by the Bluetooth SIG, Inc., and any use of such marks by Honda Motor Co., Ltd., is under license. <sup>5</sup> Carrying too much cargo or improperly storing it can affect the handling, stability and operation of this vehicle. Follow applicable load limits and loading guidelines. <sup>6</sup> Always visually confirm that it is safe to drive before backing up; the rearview camera display does not provide complete information about all conditions and objects at the rear of your vehicle. <sup>7</sup> Display accuracy will vary based on weather, size of object, and speed, and the display may not stoke that the first operations are substituted for your own visual assessment of traffic conditions before changing lanes. <sup>8</sup> The systems are not a substitute for your own visual assessment of lot on safely operating vehicle and avoiding collisions. <sup>8</sup> CMBS cannot detect all objects, or provide complete information about conditions, behind or to the side of the vehicle. System accuracy will vary based on weather, size of object, and speed. Driver remains responsible for safely operating vehicle and avoiding collisions. <sup>10</sup> Road Departure Mitigation only alerts drivers when lane drift is detected without a turn signal in use and can apply mild steering torque to saist driver in maintaining proper lane position and and/or brake pressure to slow the vehicle's departure from a detected lane. RDM may not detect all aline markings, accuracy will vary based on weather, speed and orad condition. <sup>5</sup> System operation and first provide and according to the proper lane position when lane markings accuracy will vary based on weather, speed and other factors. ACC should not be used in heavy traffic, poor weather, speed and other factors. ACC should not be used in heavy traffic, poor weather, speed and other factors. ACC should not be used in heavy traffic,

## **Specifications**



#### RT

- Black or Black/Gray Fabric
- 280-hp,<sup>1</sup> 3.5-liter i-VTEC® V-6 engine with direct injection
- 6-speed automatic transmission
- Intelligent Traction Management
- 18-inch alloy wheels
- Security system
- Multi-angle rearview camera with guidelines
- Dual-action tailgate
- In-Bed Trunk®
- Integrated trailer hitch
- Truck-bed lights
- Push button start
- Capless fuel filler
- 60/40 split lift-up rear seat with underseat storage
- 200-watt audio system with 7 speakers,
- including subwoofer
- 1.0-amp USB Audio Interface<sup>14</sup> (one port in front console)
- 2.5-amp USB charging port in center console
- 4.2-inch Multi-Information Display



## **SPORT**

#### Adds to or replaces RT features

- Black Fabric
- Intelligent Variable Torque Management™ (i-VTM4™) AWD system (available)
- 18-inch dark gray-painted alloy wheels
- Sport badging
- Remote engine start
- Smart Entry
- Fog lights
- Exterior temperature indicator
- Tri-zone automatic climate control system with humidity control and air filtration
- HomeLink®15 remote system
- Driver's and front passenger's seatback pockets



## RTL

#### Adds to or replaces SPORT features

- Beige, Gray or Black Leather
- 18-inch machine-finished alloy wheels
- Acoustic windshield
- Leather-wrapped steering wheel
- Heated side mirrors (AWD models)
- Driver's seat with 10-way power adjustment, including power lumbar support
- Front passenger's seat with 4-way power adjustment
- Leather-trimmed interior
- Heated front seats
- One-touch power moonroof with tilt feature
- Power sliding rear window



#### RTL-T

#### Adds to or replaces RTL features

- LED Daytime Running Lights (DRL)
- Smart Entry with Walk Away Auto Lock®
- Honda LaneWatch™ (RTL-Tonly)
- 1.5-amp USB Smartphone/Audio Interface<sup>14</sup> (one port in front console)
- 8-inch Display Audio with high-resolution touch-screen and customizable feature settings
- Apple CarPlay™ integration
- Android Auto<sup>™2</sup> integration
- HondaLink®16
- SMS text message function<sup>17</sup>
- SiriusXM® Radio18
- HD Radio™19
- Pandora®20 compatibility
- Honda Satellite-Linked Navigation System™21 with voice recognition and Honda HD Digital Traffic
- 2.5-amp USB charging ports in second row (2)
- Compass



## RTL-E

#### Adds to or replaces RTL-T features

- Standard intelligent Variable Torque Management™ (i-VTM4™) AWD system
- Honda Sensing<sup>®</sup> suite of safety and driver-assistive features
- Auto high-beam headlights
- Blind Spot Information System (BSI)<sup>8</sup> with Cross Traffic Monitor<sup>8</sup>
- LED low-beam headlights with auto-on/off
- 150-watt/400-watt truck-bed power outlet
- Body-colored parking sensors (front and rear)
- Heated steering wheel
- Blue ambient LED lighting
- Driver's seat with two-position memory
- 540-watt premium audio system with 8 speakers, including subwoofer
- Truck-Bed Audio System



#### **BLACK EDITION**

#### Adds to or replaces RTL-E features

- Perforated black leather-trimmed seats with red under-fabric and red stitching
- Crystal Black Pearl paint
- Exclusive 18-inch black-painted alloy wheels
- Gloss black door handles
- Red ambient LED lighting
- Black Edition badging

