■ WHO SAID THERE ARE NO GUARANTEES IN LIFE? Just check out the 2005 Hyundai Sonata. It comes with America's Best Warranty™ — proof that we stand by the quality of our vehicles with a warranty that is so impressive, it's unsurpassed by any other car company. It's also one of the many reasons why with a new Sonata, you're guaranteed to feel downright elated in your choice of a new car.

- 10-YEAR / 100,000-MILE
 POWERTRAIN PROTECTION
- 5-YEAR / 60,000-MILE
 BUMPER-TO-BUMPER COVERAGE
- 7-YEAR / UNLIMITED MILES

 ANTI-PERFORATION WARRANTY
- 5-YEAR / UNLIMITED MILES
 24-HOUR ROADSIDE ASSISTANCE

2005 SONATA / AMERICA'S BEST WARRANTY

01



BRAINS AND BEAUTY. That's you and your new Sonata. You, the smart one with a keen eye for quality, style and great value, and the Sonata, with its elegant design, spacious interior, high level of standard features and advanced technology. Looks like the making of a winning combination to us. Not to mention the beginning of a beautiful friendship.



LX IN POWDER WHITE PEARL AND GLS IN STEEL GRAY









POWER CONTROLS

Satisfy your lust for power. Standard features on all the Sonata models include power windows with driver's auto-down, power door locks and dual power mirrors.



60/40 SPLIT SEATBACK

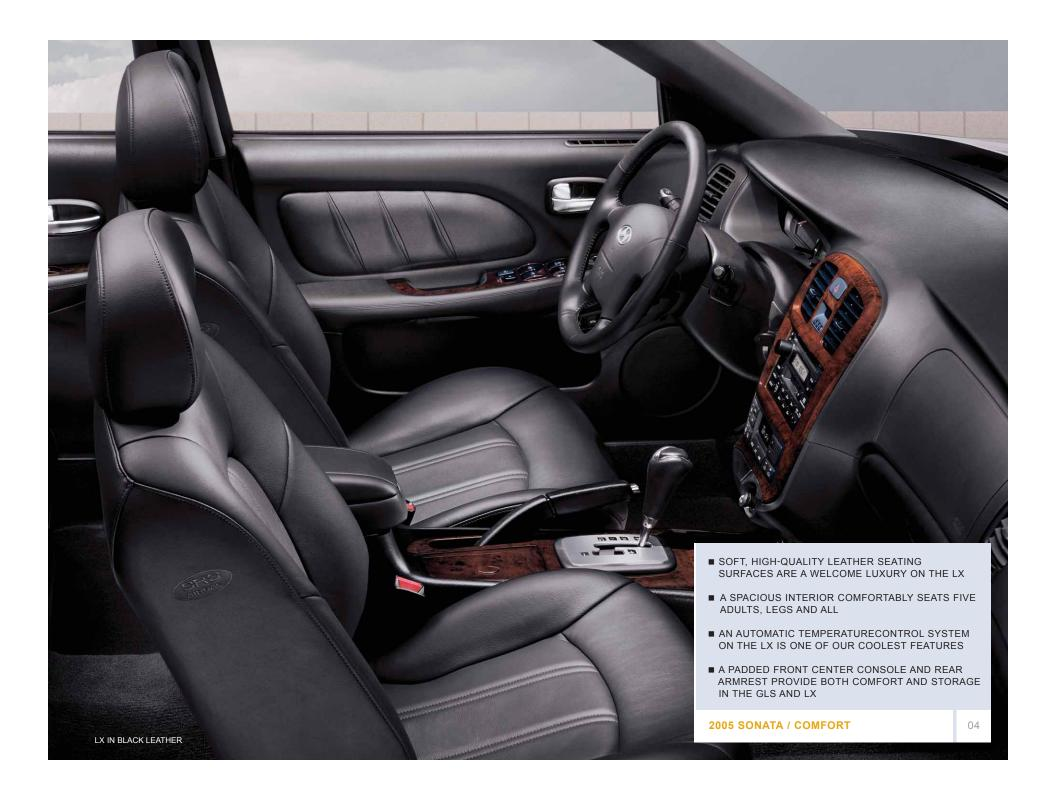
Convenience is the name of the game with the Sonata's standard 60/40 split fold-down rear seatback, which provides ample room for a variety of long or bulky items.

CRUISE CONTROL

Get easy access to easy cruising with the standard steering wheel-mounted cruise control, which helps you keep your eyes on the road and your right foot happy.



2005 SONATA / INTERIOR FEATURES







ENGINE

A 2.7-liter V6 engine, standard on GLS and LX and optional on the GL, delivers responsive performance with minimal scheduled maintenance.



SHIFTRONIC®

You will love the 4-speed automatic transmission with SHIFTRONIC, which lets you choose between automatic or clutchless manual sport shifting.



TRANSMISSION

The Sonata GL's standard 5-speed manual transmission provides economical operation and active command of your driving experience.

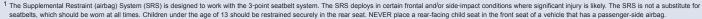


FOG LIGHTS

Front fog lights, which are standard on all Sonata models, are a stylish way to provide greater visibility when driving in inclement weather.

2005 SONATA / TECHNOLOGY FEATURES





² Available as part of a specific option package. See dealer regarding availability.



SEATBELT PRETENSIONERS

Front seatbelt pretensioners tighten the belts during a frontal impact. This reduces forward movement and helps position the occupants for optimal effectiveness of the airbags.



ANTI-LOCK BRAKES

Stop right there. The available Anti-lock Braking System² aids steering control while braking hard in adverse driving conditions. Enhance the ABS system by adding Traction Control.³



REINFORCED DOOR BEAMS

The structural integrity of the Sonata plays a vital part in your safety, with steel side-impact door beams, front and rear crumple zones and an energy- absorbing steering column.

FOUR AIRBAGS

Dual front and front side-impact airbags come standard on every Hyundai model. The sideimpact airbags are seat- mounted so that they move along with your seat.

2005 SONATA / SAFETY FEATURES

³ The Traction Control System (TCS) is meant to enhance conscientious driving habits, and is not a substitute for proper driving procedures. Available as part of a specific option package. See dealer regarding availability.



SONATA SPECIFICATIONS



SONATA GL

STANDARD FEATURES INCLUDE

- 2.4-LITER, 16-VALVE, DOHC 4-CYLINDER ENGINE
- 5-SPEED MANUAL TRANSMISSION
- POWER-ASSISTED FOUR-WHEEL DISC BRAKES
- 15-INCH STEEL WHEELS WITH FULL COVERS AND MICHELIN® P205/65R15 TIRES
- FRONT FOG LIGHTS
- NON-CFC AIR CONDITIONING
- DUAL FRONT AIRBAGS
- FRONT SEAT-MOUNTED SIDE-IMPACT AIRBAGS
- POWER WINDOWS, DOOR LOCKS AND SIDE MIRRORS
- TILT STEERING COLUMN
- AM/FM/CD AUDIO SYSTEM WITH SIX SPEAKERS
- CRUISE CONTROL
- MULTI-ADJUSTABLE DRIVER SEAT
- FRONT CENTER CONSOLE WITH ARMREST, CUPHOLDERS AND STORAGE
- 60/40 SPLIT FOLD-DOWN REAR SEATBACK
- REMOTE KEYLESS ENTRY SYSTEM WITH ALARM
- REMOTE HOOD, TRUNK AND FUEL FILLER DOOR RELEASES



SONATA GLS

INCLUDES ALL SONATA GL STANDARD FEATURES PLUS:

- 2.7-LITER, 24-VALVE, DOHC V6 ENGINE
- 4-SPEED AUTOMATIC TRANSMISSION WITH SHIFTRONIC®
- 16-inch ALUMINUM-ALLOY WHEELS WITH MICHELIN®
- P205/60HR16 TIRES
- MULTI-ADJUSTABLE DRIVER SEAT WITH LUMBAR SUPPORT
- HEATED DUAL POWER SIDE MIRRORS
- PREMIUM SEAT CLOTH
- WOODGRAIN TRIM
- PREMIUM AM/FM/CD/CASSETTE AUDIO SYSTEM WITH SIX SPEAKERS
- FRONT CONSOLE WITH TWO-LEVEL STORAGE
- REAR SEAT ARMREST WITH STORAGE AND CUPHOLDER
- CHROME INSERT BODYSIDE MOLDINGS AND BUMPERS
- CARPETED FLOOR MATS



SONATA LX

INCLUDES ALL SONATA GLS FEATURES PLUS:

- LEATHER SEATING SURFACES
- 8-WAY POWER DRIVER SEAT WITH LUMBAR SUPPORT
- AUTOMATIC TEMPERATURE CONTROL SYSTEM
- ELECTROCHROMIC AUTO-DIMMING INSIDE REARVIEW MIRROR
- HOMELINK® INTEGRATED TRANSCEIVER

ENGINE	SONATA GL	SONATA GLS	SONATA LX
Type: Inline 4-cylinder	S	_	_
Aluminum-alloy V6	0 S		S
Displacement (liters)	2.4 (2.7) [†]	2.7	2.7
Horsepower @ rpm (SAE net)	138 @ 5500 (170 @ 6000) [†]	170 @ 6000	170 @ 6000
Torque (lbft. @ rpm)	147 @ 3000 (181 @ 4000) [†]	181 @ 4000	181 @ 4000
Compression Ratio	10.0:1	10.0:1	10.0:1
Valve Train	DOHC 16-valve (24-valve) [†]	DOHC 24-valve	DOHC 24-valve
Fuel System: Multi-port Programmed Fuel Injection	S	S	S
Ignition System: Electronic	S	S	S
Engine Block Heater	0	0	0
DRIVETRAIN/TRANSMISSION			
Drive Configuration: Front Wheel Drive	S	S	S
Manual Transmission: 5-speed	S	_	_
Automatic Transmission: 4-speed with SHIFTRONIC®	O (S) [†]	S	S
Final Drive Ratio (MT/AT)	3.88/3.77	-/3.77	-/3.77
BODY/SUSPENSION/CHASSIS			
Body Type: Five-passenger Sedan	S	S	S
Body Construction: Unibody	S	S	S
Front Suspension: Double Wishbone	S	S	S
Rear Suspension: Multi-link	S	S	S
Stabilizer Bar (mm., front/rear)	25.5/11.5	25.5/11.5	25.5/11.5
Rack-and-Pinion Steering: Power-assisted, Engine-RPM-Sensing	S	S	S
Turning Diameter, Curb-to-curb (ft.)	34.4	34.4	34.4
Power-assisted Four-wheel Disc Brakes	S	S	S
Four-wheel Anti-lock Braking System (ABS)	0	0	0
Four-wheel Anti-lock Braking System (ABS) with Traction Control (TCS) –	О#	O ^{††}
Wheels	15" with Wheel Cover	16" Aluminum-alloy	16" Aluminum-alloy
Tires: Michelin®All-season	P205/65R15	P205/60HR16	P205/60HR16
EXTERIOR DIMENSIONS			
Wheelbase (in.)	106.3	106.3	106.3
Length (in.)	186.9	186.9	186.9
Width (in.)	71.7	71.7	71.7
Height (in.)	56.0	56.0	56.0
Track (in., front/rear)	60.6/60.2	60.6/60.2	60.6/60.2
Curb Weight (lbs.) 2.4L MT/AT	3181/3217	-	-
Curb Weight (lbs.) 2.7L	3212	3254	3254
INTERIOR DIMENSIONS			
Head Room (in.,front/rear)	39.3/37.6	39.3/37.6	39.3/37.6
Leg Room (in.,front/rear)	43.3/36.2	43.3/36.2	43.3/36.2
Shoulder Room (in.,front/rear)			56.9/55.7
Hip Room (in.,front/rear)			55.8/54.4
Cargo Volume (cu.ft.)	14.1	6.9/55.7 56.9/55.7 5.8/54.4 55.8/54.4	
Passenger Volume (cu.ft.)	100.0	100.0	14.1 100.0
EPA MILEAGE ESTIMATES*/FUEL CAPACITY			
2.4L (City/Highway) MT and AT	22/30	_	_
2.7L (City/Highway)	(19/27) [†]	19/27	19/27
Fuel Tank Capacity (gal.)	17.2	17.2	17.2
i dei falik Gapacity (gai.)	11.2	17.2	11.2

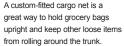
- † With optional V6 engine. ††Available as part of a specific package.
- * EPA estimates for comparison. Your actual mileage will vary with options, driving conditions, driving habits and vehicle's condition.

Some accessories are not available on some models. While the information contained in this brochure was correct at time of printing, specifications and equipment can change. No warranty or guarantee is being extended in this brochure, and Hyundai reserves the right to change product specifications and equipment at any time without incurring obligations. Some vehicles are shown with optional equipment. Specifications apply to U.S. vehicles only. Please contact your Hyundai dealer for current vehicle specifications.

SONATA ACCESSORIES

See your Hyundai dealer for a full line of custom accessories for your Sonata. You should always use genuine Hyundai parts and accessories, which meet strict standards for quality and durability.







Protect your paint's finish against scratches, flying gravel and wayward bugs with this great looking, high-quality front nose mask.

EXTERIOR COLORS



POWDER SILVER WHITE **PEARL** (BEIGE OR (BEIGE OR BLACK **BLACK** INTERIOR INTERIOR





RUBY RED BEIGE INTERIOR

STEEL GRAY (BLACK

INTERIOR)



EBONY BLACK (BEIGE OR BLACK INTERIOR





INTERIOR)



CELADON GREEN (BEIGE OR BLACK INTERIOR)

GOLDEN BEIGE (BEIGE INTERIOR)

INTERIOR COLORS




GL BEIGE CLOTH

GL BLACK CLOTH







GLS BLACK CLOTH LX BLACK LEATHER



EXTERIOR FEATURES	SONATA GL	SONATA GLS	SONATA LX
Power Tilt-and-slide Sunroof with Sliding Sunshade	0	0	0
Halogen Headlights	S	S	S
Front Fog Lights	S	S	S
Body-color Dual Power Side Mirrors	S	Heated with Timer	Heated with Timer
Body-color Bumpers and Bodyside Molding	S	with Chrome Inserts	with Chrome Inserts
Remote Keyless Entry System with Alarm	S	S	S
Variable Intermittent Windshield Wipers	S	S	S
Aluminum-alloy Wheels	_	S	S
,			
INTERIOR FEATURES			
Non-CFC Air Conditioning	S	S	S
Automatic Temperature Control	-	_	S
Particulate Air Filter	-	S	S
Rear-seat Heater Ventilation	S	S	S
Rear Window Defroster with Timer	S	S	S
Power Windows with Driver's Auto-down	S	S	S
Power Door Locks	S	S	S
Electrochromic Auto-dimming Inside Rearview Mirror	-	_	S
HomeLink® Integrated Transceiver	-	-	S
Cruise Control	S	S	S
Tachometer	S	S	S
AM/FM/CD Audio System with 6 Speakers	S	with Cassette	with Cassette
Power Antenna	-	S	S
Seating Surfaces	Cloth	Premium Cloth	Leather
Reclining Front Seats with Adjustable Head Restraints	S	S	S
Multi-adjustable Driver Seat	S	with Adjustable Lumbar	with Adjustable Lumbar
8-way Power Driver Seat	-	_	S
Leather-wrapped Steering Wheel and Shift Knob	AT Only	S	S
Tilt Steering Column	S	S	S
Maplights	-	S	S
Center Console with Armrest, Dual Cupholders and Storage	S	S	S
Rear Center Armrest with Dual Cupholders and Storage	-	S	S
60/40 Split Fold-down Rear Seatback	S	S	S
Cargo Area 12-volt Outlet and Light	S	S	S
Driver and Front Passenger Illuminated Vanity Mirrors	Driver Only	S	S
Carpeted Floor Mats	O (S) [†]	S	S
SAFETY FEATURES			
Driver and Front Passenger Airbags (SRS)	S	S	S
Driver and Front Passenger Side-impact Airbags, seat-mounted	S	S S	S S
3-point Seatbelts (all seating positions)	S	S S	S S
Front Seatbelts with Pretensioners and Force Limiters	S	S S	S S
Adjustable Front Seatbelt Anchors	S	S S	\$ \$
•	S	S S	S S
Energy-absorbing Steering Column Front and Rear Crumple Zones	S S	S S	\$ \$
	S S	S S	
Outboard Rear LATCH Child-seat Anchors			S
Rear Child-seat Tether Anchors (3)	S S	S S	S S
Childproof Rear Door Locks	5	5	5

- † With optional V6 engine. † Available as part of a specific package.
- * EPA estimates for comparison. Your actual mileage will vary with options, driving conditions, driving habits and vehicle's condition. Some accessories are not available on some models. While the information contained in this brochure was correct at time of printing, specifications and equipment can change. No warranty or guarantee is being extended in this brochure, and Hyundai reserves the right to change product specifications and equipment at any time without incurring obligations. Some vehicles are shown with optional equipment. Specifications apply to U.S. vehicles only. Please contact your Hyundai dealer for current vehicle specifications.