






Capably conquers legendary terrain.\* All-New Interior with Soft-Touch Surfaces Sunrider<sup>®</sup> Soft Top Rock-Trac<sup>®</sup> 4WD Transfer Case Best-in-Class Ground Clearance 3.8L SMPI V6 Engine Open-Air Freedom Power Heated Mirrors Tru-Lok<sup>®</sup> Front and Rear Locking Differentials Electronically Disconnecting Front Sway Bar System Best-in-Class Crawl Ratio<sup>®</sup> 3-Piece Freedom Top<sup>®</sup> Hardtop Electronic Stability Control (ESC)<sup>®</sup> Removable Full Doors<sup>®\*\*</sup> Antilock Brake System (ABS) Best-in-Class Approach Angle<sup>®</sup> Robust Tow Hooks Halogen Fog Lamps / Leather-Trimmed Seats Heated Front-Row Seats Remote Keyless Entry Skid Plates Hill Start Assist (HSA)<sup>®</sup> Best-in-Class Turning Diameter<sup>®</sup> High-Pressure Monotube Shocks with Tunable Valves Uconnect<sup>®</sup> Media Center with Garmin<sup>®</sup> Navigation 7-Speaker ∞Infinity<sup>®</sup> Sound System Best-in-Class Breakover Angle<sup>®</sup> Sentry Key<sup>®</sup> Antitheft Engine Immobilizer Reversible Load-Floor Mat All-Speed Traction Control SIRIUS<sup>®</sup> Satellite Radio<sup>®</sup> Rock Rails Dana<sup>®</sup> 44 Front Axle Washable Interior Best-in-Class Departure Angle<sup>®</sup>



\*Standard and available equipment shown. A note about this brochure: All disclaimers and disclosures can be found on inside back cover. \*\*Be sure to follow all instructions in Owner's Manual for removal of top, doors, and lowering of windshield. Driving with doors off and windshield down is for off-road use only.







The recognized standard for proven off-road capability. Jeep Wrangler is the Trail Rated original, fortified with components that give you the freedom to go anywhere and do anything. Whether your quest for adventure takes you up and over the red rocks of Moab, thrusts you into 15-inches of rushing river,<sup>®</sup> or sends you out onto roads buried in fresh snow, Wrangler's Trail Rated mantra of unmatched capability holds true for all who take the wheel. Get in, grab on, and go.



WATER-READY. Face that riverbed with confidence. A Trail Rated Jeep vehicle features additional electrical and body sealing, along with a high air intake for optimum water fording<sup>6</sup> capability.

OFF-ROAD TUNED BRAKING. An antilock brake system (ABS) with a 4WD calibration helps to offer welcome control on unimproved surfaces like mud, sand, and gravel.



**TRACTION.** Trail Rated traction helps you always remain in control on untamed terrain, slippery conditions (wet, mud, snow), and on steep mountain-like grades.

A Command-Trac transfer case is smooth and quiet, yet tough and beefy, so you can tackle challenging terrai with confidence. (Standard on Sahara and Sport models.)





Wrangler takes open-air driving to a new level with standard removable full-framed doors and fold-down windshield.<sup>(3)\*</sup>

An exclusive overhead sound bar turns it up with a pair of weather-resistant,

mid-range, 6.5-inch speakers.

Power windows and door locks: remote keyless entry; power, heated mirrors; and a security alarm are available with the removable full-framed doors.

Behind the rear seats you'll find plenty of cargo room, now with a reversible cargo mat and an in-floor storage bin with lift-out tray, including storage for door and hardtop bolts. provides standard.

The unique, open-air design intensifies the off-road, outdoor experience. No other 4x4 comes close to offering as many top configurations as Wrangler

your all-weather or top-down

including in-dash controls.

experience with heated leather-

trimmed or cloth front-row seats,

Upgrade




Front and rear electronic-locking differentials balance speed between

left and right wheels, maintaining forward momentum for the ultimate in traction. An instrument panel-mounted rocker switch can lock either the rear or both axles (standard only on Rubicon).

Extra-tough bodymounted rails provide additional protection (standard only on Rubicon).

Stamped steel skid plates for fuel tank, transfer case, and automatic transmission oil pan, if equipped, help protect Wrangler's guts when battling boulders.



NEW HEATED POWER EXTERIOR MIRRORS. Melt snow and ice off your sideview mirrors as you warm up your interior. This available feature helps to keep your mirrors icicle-free as you drive, as well.

SYSTEM. Helps to prevent the "pedal bobble" that often occurs when in 4WD-low (4LO) mode. ETC's special off-road calibrations help the driver to "feather in" the throttle over uneven terrain, logs, and rocks.

KEEP STEERING ON COURSE. Wrangler features a steering linkage and a recirculating-ball steering gear. Its robust, cross-link geometry helps provide one of the stiffest possible linkage systems in a solid-axle platform for steering precision and Best-in-Class turning diameter.<sup>(1)</sup>

TORQUE TO TOW. Wrangler Unlimited can confidently tow up to 3,500 lb when properly equipped with the factory-installed Trailer Tow Group. BEST-IN-CLASS GROUND CLEARANCE." Wrangler Rubicon runs over the competition with over 10 inches of ground clearance, helped, in part, by its standard 32-inch BFGoodrich® off-road tires.

DANA<sup>®</sup> 44 HEAVY-DUTY SOLID AXLES. Durability comes from heavy shafts, stiff housings, large pinion bearings, and above-center pinion mountings for smoother, quieter operation. (Rear Dana 44 standard on all models. Front Dana 44 standard only on Rubicon.)

\*Be sure to follow all instructions in Owner's Manual for removal of top, doors, and lowering of windshield. Driving with doors off and windshield down is for off-road use only.

A 4:1 low-gear ratio allows Wrangler Rubicon to crawl at a low speed for greater control and increases the

amount of torgue available at the wheels (standard only on Rubicon).


Flip a switch and the swav bar disengages when driving under 18 mph in 4WD-low (4LO) mode. This allows the front suspension to travel up to 25 percent farther on Wrangler Rubicon than Sport and Sahara models (standard only on Rubicon). See Ramp Travel Index in Specifications.

Built with a frame that's fully boxed for strength, stiffness, and durability.



TWO-PIECE STRUCTURAL OIL PAN. A two-piece oil pan provides a steel lower portion for impact resistance with an upper aluminum section for improved weight savings.

HEAVY-DUTY SUSPENSION. Solid axles with locating arms, coil springs, track/stabilizer bars, front steering damper, and tunable monotube shock absorbers are firm at low speeds and more relaxed at higher speeds (Standard on Sahara. A performance suspension is standard on Rubicon).




There's no place the sun doesn't shine. Choose any Jeep Wrangler, crank up the stereo, pop the top, and experience wind-at-your-back freedom. Be the first in your neck of the woods to get the streamlined look of the new body-color hardtop available on Sahara models. Full-framed and available half-framed removable doors offer even more open-air freedom on Sport and Rubicon models."\*





\*Be sure to follow all instructions in Owner's Manual for removal of top, doors, and lowering of windshield. Driving with doors off and windshield down is for off-road use only.





SUNRIDER® SOFT TOP. The standard Sunrider Soft Top features a convenient cable release that quickly lets the sun shine in without having to fold back the entire top. It also completely folds down and tucks away. Sunrider is made of a three-ply fabric that helps deflect road sounds, absorb wind noise, and enhance overall insulation.

FREEDOM TOP<sup>®</sup> HARDTOP. This available three-piece modular hardtop allows sun-exposure control by separating into three easy-to-store pieces.

**NEW BODY-COLOR HARDTOP.** Give more hue and substantial style to your Sahara with this new option.







Wrangler's got your back, your sides, as well as your front end. Just as Wranglers are purpose-built for fun, they're also infused with advanced active and passive systems designed to help keep you safe and secure. At the forefront are the standard advanced multistage front air bags." Choose the supplemental front seat-mounted side air bags<sup>®</sup> for additional safety measures that are there when you need them. These deploy from the outboard side of each front seat, enhancing protection for the driver and front passenger in certain impacts.

ADVANCED MULTISTAGE FRONT AIR BAGS.<sup>®</sup> These air bags provide nearly instantaneous occupant protection by matching air bag output to crash severity.

AVAILABLE SUPPLEMENTAL FRONT SEAT-MOUNTED SIDE AIR BAGS.<sup>®</sup> These deploy from the outboard side of each front seat to enhance protection of the driver and front passenger in certain impacts. Each side air bag has its own sensor to autonomously trigger the air bag on the side where the impact occurs.

HALOGEN HEADLAMPS AND FOG LAMPS. These bright sources of light improve down-road visibility at night or during inclement weather.



HILL START ASSIST (HSA) AND HILL DESCENT CONTROL (HDC). HSA works to prevent Wrangler from rolling away when starting the vehicle on an up- or downhill gradient. It holds the vehicle stationary for two seconds after the driver's foot is removed from the brake pedal, allowing time to apply the throttle. HDC is packaged with the available 4-speed automatic transmission and diligently works to help Wrangler navigate steep declines at a steady and consistent speed.



ELECTRONIC STABILITY CONTROL (ESC).<sup>(2)</sup> An advanced system designed to assist drivers in maintaining control of their vehicle at all times. It utilizes hydraulic Brake Assist, traction control, Electronic Roll Mitigation (ERM), and available Trailer Sway Control (TSC) to constantly monitor driver input against the vehicle's actual course. If needed, ESC automatically brakes and/or reduces engine torque. Meanwhile, ERM estimates the potential for wheel lift, reducing engine power and applying brakes if needed. TSC, packaged with the Trailer Tow Group, detects "sway" unique to trailering and engages the brakes to slow the vehicle and increases brake force to one side of the vehicle to help counteract the sway from the trailer. ESC has three modes: Full-On, Partial-On which shuts off traction control, and Full-Off which is ideal for off-road driving.

SPORT BAR. Uses high-strength steel and is integrated into the B-Pillar that runs into the floor, helping to improve side-impact performance and vehicle stiffness.

ENERGY-ABSORBING FRONT RAIL EXTENSIONS. Sometimes nature says "hello" with a bit too much enthusiasm. Wrangler's collapsible, hydroformed front rail tips offer low-speed protection and can be serviced after impact events of up to 8 mph.

Stay connected to the people, music, and devices that matter most. Uconnect<sup>®</sup> is an intuitive hub for all your media - cell phone, Internet, satellite radio, navigation system, MP3 player, and smartphone - designed to make your life easier, wherever you roam.

PHONE. Talking on the phone while driving has never been easier or more responsible. Uconnect Phone is the in-vehicle voice-activated communication system that allows you to talk on your Bluetooth® compatible phone virtually handsfree. This clever system is also smart enough to synchronize with your Bluetooth compatible phone's address book<sup>77</sup> – up to 1,000 entries every time you get into your vehicle.

OND

UFFARE

NUDK

PILES

NAV

LIST

 $\square$ 

AUTO

AM

60

SCAN

5 111

RADIO

MEDIA

VOLUME

WEB. Put the ्रि power of highspeed Internet in your vehicle with Uconnect Web.<sup>®</sup> Effortlessly connect any WiFi enabled device to the Internet at 3G broadband speeds making your vehicle a mobile Hotspot. Passengers can use multiple devices at the same time. There's no need for cell cards or software with this unique Authentic Accessory by Mopar - it's all wireless. Subscription required. Sold sepearately.



RIUS TRAVEL LINK.<sup>TM(9)</sup> Access a wealth of information at your fingertips, including national and local weather reports, local gas prices, in-game and final sports scores, weekly movie times, even local ski slope conditions. Subscription is required after one-year complimentary service (late availability)



It simplifies driving by letting you keep your eyes on the road and

your hands on the wheel. Vocally select FM radio stations or SIRIUS® Satellite Radio<sup>40</sup> channels. Make and receive calls. Select navigation destinations, and record voice memos. This smart system technology can also be trained to better recognize your voice and can understand commands in English, French, and Spanish.




## INTERTAINMENT

Manage all of vour media. You'll have several ways to access audio. Get the sound going via CDs/ DVDs, MP3s, remote USB port, audio jack, hard disc storage, Voice Command, SIRIUS Satellite Radio<sup>(4)</sup> (your first year of service is included), and Bluetooth streaming audio.



Provides enhanced GPS navigation and destination entry via voice command and SIRIUS Traffic<sup>™</sup> for real-time traffic information on the go. It can also locate nearby restaurants shopping, hospitals, or points of local interest. Includes accident alerts road closings, and traffic flow. Your first year of SIRIUS Traffic service is included.

NAVIGATION



recognized name in GPS wayfinding. It features Garmin's intuitive user interface and navigation with lane guidance, bringing the popular handheld experience to a factory in-dash screen.

# Jeep Wrangler Rubicon and Unlimited Rubicon.

With this ready-to-go warrior, willing adventurers own the rights to conquering the mighty Rubicon Trail, right out of the box. Wrangler Rubicon is born with Tru-Lok<sup>®</sup> electronically locking differentials, huge tires, skid plates, and the legendary Rock-Trac<sup>®</sup> transfer case that delivers a 4:1 low range for great off-road capability. An incredible 73.1:1 crawl ratio with the manual transmission allows for a controlled 0.5 mph cruise up the rocks. Flip a switch to disengage the standard front sway bar when driving under 18 mph in 4WD-low (4LO) mode for maximum suspension articulation.





Keep important items like vour phone and MP3 devices within reach.

Rubicon's muscular capability grabs you with standard 32-inch BFGoodrich® Mud Terrain Tires and 17-inch cast aluminum wheels.

BEST-IN-CLASS APPROACH AND DEPARTURE ANGLES<sup>®</sup>

WRANGLER RUBICON, MADE FOR MOUNTAINS, STANDARD: 3.8L V6 SMPI engine with 6-speed manual transmission, Rock-Trac<sup>®</sup> 4WD system, Tru-Lok<sup>®</sup> front/ rear locking differentials, front sway bar disconnect system, Dana<sup>®</sup> 44 heavy-duty front and rear axles, high-pressure monotube shocks with low-speed tunable valve technology, heavy-duty suspension, fog lamps, tow hooks, skid plates, Hill Start Assist (HSA)<sup>(2)</sup> Electronic Stability Control (ESC)<sup>(2)</sup> Electronic Roll Mitigation (ERM), 17-inch cast

supplemental front-seat mounted side air bags,<sup>®</sup> Uconnect Web<sup>®</sup> (Mopar option).

# **GROUND CLEARANCE**<sup>(1)</sup>

# MANEUVERABILITY

aluminum wheels with 32-inch BFGoodrich Mud Terrain tires, Media Center 130 radio, seven ∞Infinity<sup>®</sup> speakers including subwoofer and 368-watt amplifier, SIRIUS® Satellite Radio,<sup>40</sup> rock rails, leatherwrapped steering wheel with speed/ audio/available EVIC controls.

lockable center console. advanced multistage front air bags.<sup>®</sup> AVAILABLE: Premium leather-trimmed seats. Uconnect<sup>®</sup> Voice Command.





WRANGLER SAHARA. THE IDEAL BLEND OF CAPABILITY AND COMFORT. STANDARD: Includes Command-Trac® 4WD system, Dana® front and rear axles, advanced multistage driver and front-passenger air bags,<sup>®</sup> antilock brake system (ABS), Electronic Stability Control (ESC),<sup>®</sup> Hill Start Assist (HSA)<sup>®</sup> and Electronic Roll Mitigation (ERM), Sentry Key® antitheft engine immobilizer, tubular side steps, skid plates, halogen headlamps and fog lamps, Sunrider® Soft Top, 18-inch cast aluminum wheels, Media Center 130 radio, seven ∞Infinity® speakers including subwoofer and 368-watt amplifier, SIRIUS® Satellite Radio<sup>®</sup> with one-year subscription included, monotone or two-tone cloth seats, soft-touch instrument panel, leatherwrapped steering wheel with speed/audio/available EVIC controls, lockable center console, tip-and-slide driver and front-passenger seats (on 2-door models). AVAILABLE: Trac-Lok® limited-slip rear differentials, Trailer Tow Group, premium leather-trimmed seats, Uconnect® Voice Command, supplemental front seatmounted side air bags,<sup>®</sup> Hill Descent Control (automatic transmission), Uconnect Web<sup>®</sup> (Mopar option).



the Authors Frink is not a set and beautified of an another of the enjoyed the quick warmth of Wrangler's available heated driver and front-passenger seats, it's doubtful you'll ever go back.

MORE TO STORE Lock your valuables in the new, larger center console storage bin. Feeling secure means you can enjoy even more top-down freedom. Jeep Wrangler Sahara and Sahara Unlimited. Available body-color hardtop, body-color fender flares, and Black front and rear fascias with Silver accents give Sahara a profile that's hard to ignore. Sahara's textured side steps look tough and divert air flow to help improve aerodynamics. When you want to tune in, the standard ∞Infinity<sup>®</sup> sevenspeaker sound system with SIRIUS<sup>®</sup> Satellite Radio<sup>®</sup> does the trick.





Jeep Wrangler Sport and Sport Unlimited. You're handed the torque to get up and over with a powerful 3.8L V6 engine and the confidence to know Wrangler Sport's standard Command-Trac<sup>®</sup> 4WD will go virtually anywhere you direct it. Sport Unlimited's five-link coil suspension adds cushion to this tough-rider's roll, wherever you may roam. Sport's interior adds the flexibility to plug and play your own MP3 tunes via the auxiliary input jack.



CLOTH SEATS. Wrangler's new seat coverings are boldly attractive, as well as ruggedly durable. A four-way position adjuster is standard on the driver's seat.

FEAR NO MUD, DIRT, OR SPILLS. Have some good, clean fun. A washable interior with drain plugs is standard on all Wrangler models.

HEIGHT-ADJUSTABLE DRIVER'S SEAT. The driver's seat includes a pump handle that can raise the seat nearly two inches.





WRANGLER SPORT. THE TRAILHEAD OF THE JEEP. EXPERIENCE. STANDARD: Includes advanced multistage driver and front-passenger air bags,<sup>®</sup> antilock brake system (ABS), Electronic Stability Control (ESC),<sup>®</sup> Hill Start Assist (HSA), Electronic Roll Mitigation (ERM), Sentry Key<sup>®</sup> antitheft engine immobilizer, removable full-frame doors,<sup>®\*</sup> skid plates, halogen headlamps and fog lamps, tow hooks, Sunrider<sup>®</sup> Soft Top, Media Center 130 radio with AM/FM/CD player and auxiliary input jack. AVAILABLE: Freedom Top<sup>®</sup> hardtop, 4-speed automatic transmission, SIRIUS<sup>®</sup> Satellite Radio<sup>®</sup> with one-year subscription included, Trailer Tow Group, Chrome Edition Group (Mopar option).



\*Be sure to follow all instructions in Owner's Manual for removal of top, doors, and lowering of windshield. Driving with doors off and windshield down is for off-road use only.

All-around open-air freedom. Jeep Wrangler is a true original, taking away the boundaries between you and the great outdoors. Remove the doors,"\* fold down the windshield, open the Sunrider® Soft Top, and feel the rush of the wind in your hair. See the world from a point of view that others only dream of, living authentically behind the wheel of a legendary Jeep Wrangler.



SOUND POSSIBILITIES. Radios with MP3 audio input jacks and six-speaker audio system are standard. There are two tweeters and four 6.5-inch speakers (two in the overhead sound bar). Available is a premium sound system that includes six ∞Infinity<sup>®</sup> speakers and an 8-inch subwoofer with a 368-watt amplifier.

REAR CARGO MAT AND STORAGE BIN. A new reversible cargo mat protects your carpet, while a redesigned storage bin beneath Wrangler's rear floor helps keep valuables secure and features a new lift-out tray with convenient storage for door and hardtop bolts.



RUBICON



\*Be sure to follow all instructions in Owner's Manual for removal of top, doors, and lowering of windshield. Driving with doors off and windshield down is for off-road use only.



Make more room for people, cargo, or pets. Easy to rearrange, these seats easily tumble forward and are found on all Wrangler two-door models. Wrangler four-door models come standard with a split-folding rear seat.

Jeep Wrangler is finely wrought with design details that are thoughtfully placed and carefully crafted. Satin Silver-trimmed heating and cooling vents allow precise placement of airflow.





Always authentic, forever an icon. When your Wrangler is outfitted with Authentic Jeep, Accessories by Mopar, its legendary profile gains even greater appeal. All Mopar products are specifically designed to enhance your vehicle, sculpting it into a creation of impressive taste and unique flair. As the official original parts and accessories division of Chrysler Group LLC, Mopar parts are manufactured with the same uncompromising standards as your Jeep Wrangler. For the full line of Authentic Jeep Accessories by Mopar, visit mopar.com.

READY TO ROCK. Jeep<sub>a</sub> Wrangler Rubicon Unlimited shown in Mango Tango Pearl outfitted with Authentic Jeep Accessories by Mopar, including 17-inch Black Painted Cast-Aluminum Wheel, Fender Flares, Element<sup>™</sup> Doors, Lift Kit, Off-Road Bumpers, Rock Rails, WARN<sup>°</sup> Winch, Windshield-Mounted Off-Road Lights, Chrome Grille and the Extreme Trail Edition Camper (camper shown with optional wheels).



TRAIL EDITION CAMPERS. Embrace the trails with Mopar's first off-road Camper Trailers, engineered for Jeep capability. Lightweight all-aluminum construction incorporates Jeep vehicle rugged design cues, including Rubicon 17-inch cast-aluminum wheels, 32-inch Mud Terrain tires, 12 inches of ground clearance, trailing-arm suspension, aluminum cover, and optional 360-degree axis pintle hitch. Unfolds to 76 inches of headroom, featuring a queensize bed, fold-down sofa, table, cabinet, and 110-volt power supply. Hard-core off-road enthusiasts can up the ante with the **Extreme** Trail Edition Camper and its heavier frame, 35inch tires, 15 inches of ground clearance and full-underbody skid plate.

Katzkin Leather Interiors





Tubular Bumpers





AUTHENTIC JEEP, ACCESSORIES



Cab Cover

Slush Mats

Mopar offers a full line of sun bonnets, windscreens, and tonneau covers.



Mirror Relocation Bracket



Taillamp Guards and Corner Guards



Spare Tire-Mounted Bike Carrier



# **Exterior Colors**



# TECTONIC CLOTH/WALLACE II CLOTH Black Cloth Seats include a Black monotone interior (Standard on all models). Mango Tango Pearl Dark Saddle/Black Cloth two-tone Seats include a two-tone Black/Dark Saddle interior (Available on Rubicon, Rubicon Unlimited, Sahara, and Sahara Unlimited)

Cosmos Blue

Bright White

Sahara Tan



# MCKINLEY LEATHER TRIM

Dark Saddle Leather Trim Seats include a two-tone Black/Dark Saddle interior (Available on Rubicon, Rubicon Unlimited, Sahara, and Sahara Unlimited)





SUNRIDER<sup>®</sup> SOFT TOP. Utilizes a special three-ply material that is quiet, watertight, and easy to fold and tuck away. Standard on all Wrangler models is the exclusive Sunrider Soft Top in Black.

FREEDOM TOP<sup>®</sup> HARDTOP. Strong and secure hardtop offers solid protection from the elements and helps quiet your ride. Enjoy the best of both hardtop and soft top worlds when you choose the Dual-Top Group. (Available on Wrangler and Wrangler Unlimited in Black.) NEW! AVAILABLE COLOR-KEYED FREEDOM TOP HARDTOP. Now you can match the color of your hardtop to the body color of your Sahara or Sahara Unlimited.

All tops are also offered as Authentic Jeep, Accessories by Mopar.



FULL-FRAMED DOORS. Removable,<sup>®\*</sup> with roll-up windows and available power windows and door locks. Map pockets with mesh net to ensure wash-out capability. Aluminum-forged hinges are used on both Wrangler and Wrangler Unlimited. (Standard on all models.)



HALF-FRAMED DOORS. Removable<sup>®\*</sup> and feature manual locks. You can remove the doors completely for the ultimate in open-air freedom. (Available on Sport and Rubicon models.)

HALF DOOR KITS BY MOPAR improve your view, while offering security and protection. Kit includes one pair of lower half doors that are E-coated and ready to paint. Upper half doors are also available by Mopar.

\*Be sure to follow all instructions in Owner's Manual for removal of top, doors, and lowering of windshield. Driving with doors off and windshield down is for off-road use only.

16-inch Slot Spoke Styled Steel Painted Argent

(Standard on Sport, Unlimited Sport, and Unlimited Right-Hand Drive) 17-inch Moab Cast Aluminum Painted Sparkle Silver

> (Available on Sport and Unlimited Sport)

18-inch Gladiator Cast Aluminum Painted Satin Silver

> (Standard on Sahara and Unlimited Sahara)

17-inch Moab Cast Aluminum Painted Satin Carbon

> (Standard on Rubicon and Unlimited Rubicon)



### POWERTRAIN

Engine	3.8L SMPI V6
Displacement (cu in)	230.5
Horsepower (DIN @ rpm)	_ 202 @ 5,000
Torque (SAE net lb-ft @ rpm)	_ 237 @ 4,000
Axle Ratio (:1)	
6-speed manual 3.21 Std., 3.73 Opt., 4.10 S	td. — Rubicon
4-speed automatic3.73 Std., 4.10 S	td. — Rubicon
Fuel System Sequential multipoint, electron	ic fuel injection
Transmission	
6-speed manual with overdrive, synchronized	<b>U</b> ,
multirail shift system with top-mounted shift lev	ver Std.
4-speed automatic with overdrive clutch hydra	
actuation, dual-mass flywheel system, Hill Des	
Control, <sup>22</sup> electronically controlled converter clu	tch Opt.
(Std. on right-hand-drive models)	
Overall Top Gear (:1) 2.69 Std., 3.44 S	td. — Rubicon

### ELECTRICAL SYSTE

Alternator _	140 ampere
Battery	600 CCA, maintenance-free
Fan	On-demand, 2-speed electric with thermally
activated	l circuit breaker

## FOUR-WHEEL-DRIVE SYSTEM (transfer case)

NV241 GII Command	-Trac® (includes off-road skid plate),
	, with shift-on-the-fly, 2.72:1 low-gear
ratio	_ Std. — All 4x4 models, except Rubicor
NV241 OR Rock-Trac	° (includes off-road skid plate),
part-time, 2-speed	with shift-on-the-fly, 4.0:1 low-gear
ratio	Std. — Rubicor

# EAR RATIO/CRAWL RATIO

(manual transmission, standard axle ratio)

Model	First Gear Ratio	Transfer Case (4LO)	Axle Ratio	Crawl Ratio
Rubicon	4.46	4.00	4.10	73.1
Unlimited Rubicon	4.46	4.00	4.10	73.1
Sahara	4.46	2.72	3.21	38.9
Unlimited Sahara	4.46	2.72	3.21	38.9
Sport	4.46	2.72	3.21	38.9
Unlimited Sport	4.46	2.72	3.21	38.9

\*Be sure to follow all instructions in Owner's Manual for trailer towing. For specific details, discuss your plans with your Jeep® dealer, who will help you select the right equipment to meet your specifications.



Visit Mopar.com for a full line of custom wheels and accessories designed for Jeep<sub>e</sub> Wrangler.



17-inch Winter/Off-Road Steel

Authentic Jeep Accessory by Mopar A

# PACITIES/WEIGHTS/TOWING (4WD)

(pounds unless otherwise specified)

el Tank (includes off-road skid plate) (gal)	
2-door/4-door	18.6/22.5
se Curb Weight 2-door, 4WD	3,849
4-door, 4WD	4,231
yload Capacity (all occupants and cargo)	1,000
aximum Gross Vehicle Weight Rating	
(when properly equipped)	
2-door/4-door 5	,000/5,500
aximum Towing Capacity (when properly equipped	d)
2-door/4-door Sto	d. — 1,000
2-door with Trailer Tow Group/4-door with	
Trailer Tow Group Opt. – 2	,000/3,500
ngue Load Limit	350

## DY/SUSPENSION/CHASSIS

Body Design: Boxed steel frame with crushable, hydroformed front rail tips

ispension: Live solid a		· · · ·	<i>,</i>					
leading arms, track/stabilizer bars and front steering damper								
ont Sway Bar Disconnec	t System	Std. —	Rubicon					
eering Type	_ Power, recircula	ating ball with	damper					
/erall Ratio 2-door/4-d	oor	16.7:1	/ 14.7:1					
rns (lock-to-lock) 2-do	or/4-door		3.5/3.1					
rning Diameter (curb-te	o-curb, with P22	5/75R16 tires)	) (ft)					
2-door/4-door		34	.3/ 40.1					
ake System: 4-wheel o	disc hydraulic, po	wer-assisted,						
11.9" vented front/12	.4" solid rear							
ectronic Stability Control <sup>®</sup> : 4-wheel disc antilock, with								

- on- and off-road calibrations, 4-channel, active wheel-speed, vehicle-speed, steering-wheel-angle, yaw-rate and lateral-acceleration sensors, vehicle stability management with
- 3-stage activation switch, all-speed traction control, Brake Assist, Electronic Roll Mitigation and Electronic Brake Distribution

Hill Start Assist\_\_\_\_\_

Std

# Specifications

## INTERIOR DIMENSIONS (inches unless otherwise specified)

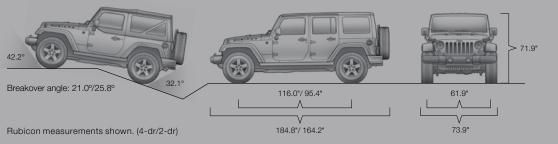
Seating Capacity 2-door front/rear, 4-door front/rear	2/2, 2/3
Head Room front	42.1
rear	10.0
Leg Room front	40.9
rear, 2-door/4-door	34.7/36.1
Shoulder Room front	55.8
rear, 2-door/4-door	59.6/55.8
Hip Room front	53.2
rear, 2-door/4-door	43.3/54.1
Front-Seat Travel	9.4
Front-Seat Volume Index (cubic feet) (min.)	55.6
Rear-Seat Volume Index (cubic feet),	
2-door/4-door	44.2/48.6
Cargo Volume (cubic feet)	
rear seat folded, 2-door/4-door	
behind rear seat 2-door/4-door	
Cargo Liftover Height 2-door/4-door	28.7/28.5

## RAMP TRAVEL INDEX (RTI) (20-degree ramp)

Rubicon (sway bar connected/disconnected)	638/822
Unlimited Rubicon (sway bar connected/disconnected) _	_ 484/644

## EXTERIOR DIMENSIONS (inches unless otherwise specified)

Wheelbase 2-door/4-door	_ 95.4/116.0
Overall Length 2-door/4-door	164.2/184.8
Overall Width 2-door/4-door	73.9/73.9
Track front/rear	61.9/61.9
Height 2-door/4-door	71.9/71.9
Ground Clearance (at curb weight) (Rubicon)	10.0
Approach Angle 2-door/4-door (Rubicon)	_ 42.2°/42.1°
Departure Angle 2-door/4-door (Rubicon)	_ 32.1°/32.1°
Breakover Angle 2-door/4-door (Rubicon)	_25.8°/21.0°





17-inch True Beadlock Authentic Jeep





17-inch Machined Face, Black Pocket Cast Aluminum

> Authentic Jeep Accessory by Mopar



17-inch Black Painted Cast Aluminum

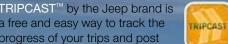
Authentic Jeep Accessory by Mopar



18-inch Chrome Cast-Aluminum

Authentic Jeep Accessory by Mopar





photos, videos, audio clips, and notes from the road to share with friends in real time. It automatically maps your trail using your iPhone<sup>®</sup> GPS capabilities. Link TripCast to your Facebook or Twitter account to post trip updates. Includes Points of Adventure, a database

of over 250,000 activity spots, including parks, bike paths, camping areas, ski resorts, and more.

JEEP JAMBOREES. Jeep, Jamboree USA offers off-road adventure weekends that bring together the outdoors, downto-earth people and their Jeep 4WD vehicles. We invite you to explore America's remote backcountry, where great friendships and memories are made. jeep.com/jamboree

# JOIN IN. Join fellow enthusiasts and tell your story by posting comments, participating in discussions, and sharing your photos and videos. Join our community on Facebook<sup>™</sup> (facebook.com/Jeep), follow us on Twitter (twitter.com/Jeep), and check us out on YouTube

(youtube.com/TheJeepChannel). The community is gathering online.

# Jeep

GEAR UP. Explore an extensive line for the

Jeep enthusiast. From authentic wearables to unique gifts, all items are as rugged and durable as your Jeep vehicle. jeep.com/gear

Jeep vehicles are covered by a 3-Year or 36,000-Mile Basic Limited Warranty (excludes normal maintenance and wear items), as well as a 5-Year or 100,000-Mile Powertrain Limited Warranty that is fully transferable and includes towing to an authorized dealer. Ask your dealer for details and a copy of these limited warranties.

	t
	Spor
CAPABILITY	В
Axle Next Generation Dana® 44 heavy-duty solid rear	•
Next Generation Dana 30 solid front	•
Next Generation Dana 44 heavy-duty solid front	
Axle Ratio 3.21:1 (requires manual transmission)	•
3.73:1 (included with Trailer Tow Group, 6-speed manual transmission or 4-speed automatic transmission)	O/PC
4.10:1	
Differentials Trac-Lok® limited-slip rear	
Tru-Lok <sup>®</sup> front and rear, electronic remote locking	
Four-Wheel-Drive System Command-Trac* NV241 Gll, manual, part-time, shift-on-the-fly transfer case ————————————————————————————————————	•
Rock-Trac <sup>®</sup> NV241 OR, manual, part-time, shift-on-the-fly transfer case; 4:1 low-gear ratio	
Powertrain 3.8L V6 SMPI engine with 6-speed manual transmission	•
3.8L V6 SMPI engine with 4-speed automatic transmission	• 0
Rock Rails Black, painted steel, heavy-duty, protective, body-mounted	
Skid Plates Protective; fuel tank (2.5-mm), transfer case (3.5-mm), 4-speed automatic transmission (4-mm) (ff equipped)	
Sway Bar Disconnect Electronically controlled, front	
Tow Hooks 2 front, 1 rear-	•
Trailer Tow Group Includes Class II receiver hitch, 4-pin adapter, Trailer Sway Control, and 3.73:1 axle ratio. (Class I receiver hitch on 2-door models)	
EXTERIOR	
Air Dam Removable, front	•
Doors Removable, half-framed metal with plastic windows (requires soft top, not available with power windows/doors) —	
Removable, full-framed metal with actuating glass	

windows-

ased on Ward's Small Sport/Utility Vehicle segmentation. "No system, no matter how sophisticated, can repeal the laws of physics or overcome careless driving actions. Performance is limited by available traction, which snow, ice and other conditions can affect. When the ESC warning lamp flashes, the driver needs to use less throttl peed and driving behavior to prevailing road conditions. Always drive carefully, consistent with conditions. Always wear your seat belt. "Be sure to follow all instructions in Owner's Manual for removal of top, doors, and lowering of windshield. Driving with doors off and windshield down is for off-road use only. "Required SIRIUS Radio, Traffic, Travel Link, and Backseat TV subscriptions sold separately after trial period. Other fees and taxes will apply. SIRUS Traffic and Travel Link available in select markets; TV subscription not available without SIRUS data displays and individual product availability vary by hardware equipment. SIRUS service available only to those at least 18 years of age in the 48 contiguous U.S.A., DC, and Puerto Rico (with coverage limitations), while Internet radio is also available in AK, HI, and PR. Fees and programming subject to change. Service automatically renews and you will be billed at then current rates, unless you call 1-888-539-7474 virbitions governed by SIRIUS Terms and Conditions available at sirius, com, Service available in Canada: see www.siriuscanada.ca. 8D onot attempt water fording unless death is known to be less than 20 inches. Traversing water can cause damage that may not be covered by the new vehicle warranty. Always off-road in approved areas. "The advanced front air bags in this vehicle are certified to the new U.S. federal regulations for advanced air bags. Children 12 years old and younger should always ride buckled up in a rear seat. Infants in rear-facing child restraints should never ride in the front seat of a vehicle with a passenger front air bag All occupants should always wear their lao and shoulder belts property. "Phone must support Bluetooth Phone Book Access Profile (PBAP). #Uconnect Web feature is not intended for use by the driver while the vehicle is in motion. Always drive carefully, Subscription required, #Late availability. Carmin and the Garmin re recistered trademarks of Garmin. Ltd. or its subsidiaries and are registered in one or more countries. including the U.S. "Be sure to follow all instructions in Owner's Manual for trailer towing. For specific details, discuss your plans with your Jeeo. dealer. who will help you select the right equipment to meet your specifications, "There cooling requirements for non-factory-installed air conditioning. Failure to follow these requirements may invalidate warranty.

is a publication of Chrysler Group LLC All product illustrations and specifications are based upon current information at the time of publication approval. Chrysler Group LLC reserves the right to make changes from time to time, without notice or obligation, in orices, specifications, colors, materials and to change or ue models, which are considered necessary to the purpose of product improvement or for reasons of design and/or marketing. Jeep, the Jeep Grille, Wrangler, Rubicon, Sahara, Command-Trac, Freedom Top, Mopar, Rock-Trac, Sentry Key, Trail Rated, Tru-Lok and Uconnect are registered trademarks of Chrysler Goup LLC lueboth is a registered trademark of Blueboth SIG, Inc. BFGoodrich is a registered trademark of Goodrich Corporation. Bridgestone and any Bridgestone products or service names are trademarks or registered. Dana and Trac-Lok are registered trademarks of Dana Corporation. Bridgestone and any Bridgestone products or service names are trademarks or registered. Dana and Trac-Lok are registered trademarks of Dana Corporation. Sarmin and the Garmin looo are reoistered trademarks of Garmin. Ltd. or its subsidiaries and are reoistered in one or more countries, including the U.S. cminnity is a trademark of Harman International Industries, Inc. iPod is a reoistered trademark of SIRUS XM Radio Inc. and its subsidiaries. WARN is a registered trademark of Warn Industries. Inc.



•

000 •

• •

. . .

000

• •

0 (

•

Chrysler Group LLC has a vested interest in

your satisfaction and overall owner experience. Chrysler Group Service Contracts offer extended service plans to help ensure you'll enjoy the adventure of Jeep life many years down the road. For details, see your Jeep dealer, call (800) 442-2666 or visit jeep.com/csc. Pontracts

This unique service delivers over 130 channels, including 100% commercial-free music, sports, news, talk, entertainment, traffic and weather. Factory-installed SIRIUS Satellite Radio includes a oneyear complimentary subscription. For more information, go to sirius.com.

SIRIIIS

Wrangler Wrangler Unlimited

\_\_\_\_ P P P P P P • P

Chrysler Group LLC's Automobility program provides aftermarket reimbursement incentives on adaptive vehicle upfit equipment in order to help provide safe and reliable vehicle modifications to enhance accessibility for all people. For more information, call (800) 255-9877 or visit chryslerautomobility.com.

Vrang	ler Un	limited	I			Wra	ngler		,	Nrang	ıler Un	limitec
500	Sahara	RHD	Rubicon		1	node	Sahara	Rubicon	tout	apole	Sahara	RHD
S	G	U	R	EXTERIOR cont.	В	S	G	R	С	S	G	U
•	•	•	•	Fender Flares Black, molded-in-color	•	•		•	•	•		•
•	•	•		Body-color			•				•	
			•	Glass Deep-tinted sunscreen rear and quarter		0	•	0		•	•	
•	•			Grille Body-color, painted, stone- and dent-resistant	•	•	•	•	•	•	•	•
				Lighting Halogen headlamps, impact-resistant	•	•	•	•	•	•	•	•
)/P	O/P	•		2 halogen fog lamps, located in front bumper	•	•	•	•	•	•	•	•
			•	Steps Tubular side steps, diamond plate surface pattern		0	•			0	•	
0	0	0		Tires P225/75R16 Goodyear Wrangler ST, BSW on-/off-road –	•				•			•
			•	P255/75R17 Goodyear Wrangler SR-A, OWL,								
				on-/off-road		•				•		
				P255/70R18 Bridgestone Dueler A/T, OWL, on-/off-road-			•				•	
			•	LT255/75R17 BFGoodrich® Mud Terrain, BSW, off-road —				•				
				Tops Sunrider <sup>®</sup> easy-folding soft top with sunroof feature ——	•	•	•	•	•	•	•	
•	•		•	Freedom Top <sup>®</sup> three-piece modular hardtop with rear wiper/washer, rear defroster, full-framed doors and Freedom Panel storage bag	0	0	0	0	0	0	0	•
0	0	•	0	Body-color hardtop			0				0	
			•	Dual-Top Group, includes Freedom Top hardtop and Sunrider Soft Top		0	0	0		0	0	
•	•	•	•	INTERIOR								
•	•	•	•	115-Volt Outlet To power household items, laptops (12-volt power outlet standard on all models)			•	•			•	
				Air Conditioning Manual temperature controls	0	•	•	•	•	•	•	•
0	0		0	Automatic temperature controls			0	0			0	
Ŭ	0		U	Console Full-floor with front and rear cup holders, locking storage and armrest —	•	•	•	•	•	•	•	•
				Floor Mats Front, carpeted	•	•	•	•				
•	•	•	•	Front and rear, carpeted					•	•	•	•
0			0	Gauges Compass, temperature and mini trip display (includes average fuel economy, distance to empty or elapsed time)	•	•	•	•	•	•	•	•
				Heated Front Seats Included with leather-trimmed seats			O/P	O/P			O/P	
•	•	•	•	Instrument Panel Storage Bin	•	•	•	•	•	•	•	•

	Sport		Sport		Sport		Sport		Sport		Sport		Sport		Sport		Sport		Sport		Sport		Sport		Sport		Sport		Sport		Sport		Sport		Sport		Sport		Sport		Sport		Sport		Sport		Sahara	Rubicon	tooo	node	Sahara	RHD
INTERIOR cont.	В	S	G	R	С	S	G	U																																												
Lighting Dome, sound bar-mounted with on/off switch and directional lighting		•	•	•	•	•	•	•																																												
Rear cargo with on/off switch	-				•	•	•	•																																												
Remote Start System Integrated key fob controls (requires Power Convenience Group and automatic transmission)	_		0	0			0																																													
Reversible Cargo Mat Removable, with Jeep logo	•	•	•	•	•	•	•	•																																												
Seating, Fabric Cloth, two-tone	•	٠	•	•	•	•	•	•																																												
Leather-trimmed, two-tone			0	0			0																																													
Seats Front — 4-way manual, driver's seat height adjuster with front seatback map pockets	•	•	•	•	•			•																																												
Rear - Fold and Tumble seatback, removable	•	•	•	•																																																
Split-folding 60/40 with self-articulating outboard head restraints	_				•			•																																												
Steering Wheel Leather-wrapped, includes speed control (included with Connectivity Group)	. 0	Ρ	•	•	0	Р		•																																												
Wash-Out Interior Removable front and rear carpet panels and drain plugs	•	•	•	•	•	•	•	•																																												
SAFETY AND SECURITY																																																				
Air Bags <sup>10</sup> Advanced multistage driver and front-passenger —	•	•	•	•	•	•	•	•																																												
Supplemental front-seat mounted side	-	0	0	0		0	0																																													
Brakes 4-wheel disc antilock with on-/off-road calibration	•	•	•	•	•	•	•	•																																												
Electronic Stability Control (ESC) <sup>®</sup> Includes Brake Assist, all-speed traction control, Electronic Roll Mitigation and on-/off-road brake lock differentials		•		•	•																																															

Media Center 430N CD/DVD radio with MP3 support, 30GB hard drive with 6,700 song of 6.5-inch touch screen, SIRIUS® Satellite Rac jack, Voice Command, Garmin®10 Navigation Traffic,<sup>TM(4)</sup> SIRIUS Travel Link,<sup>TM(4)(9)</sup> and Uconne

Media Center 730N CD/DVD radio with MP3 support, 30GB hard drive with 4,250 song of 6.5-inch touch screen, SIRIUS® Satellite Rad jack, Voice Command, GPS Navigation, SIR and Uconnect Phone -----

6 speakers —

7 ∞Infinity® speakers with subwoofer and 368-v

o<sup>a</sup> Includes 1-year subscrip

Hands-free calling with Add Bluetooth<sup>®</sup> and Remote USB Port (included with Connec

Internet connection and WiFi He Dealer-installed Authentic Jeep Accessory by Me Subscription required; sold separately -----

 Includes Black Tubular Black Fuel Filler Door, and Black Taillamp Guards Jeep Accessories by Mopar)

 Includes Electronic Vehicle Ir Center (EVIC), Uconnect Voice Command, and L Wrapped Steering Wheel-

Includes Chrome Tubula Chrome Exhaust Tip, Chrome Fuel Filler Door and Taillamp Guards (not available with Black Appeara (Authentic Jeep Accessories by Mopar) ------

 Includes Chrome Exteri Caps and Chrome Grille (requires Chrome Edition (Authentic Jeep Accessories by Mopar) ------

Power locks, power mirrors, power windows with front one-touch dow remote keyless entry system and security alarm (r full-framed doors) ------

Removable ashtray and lighter e

• = Included. P = Available within package noted. O =



automatic transmission) -------

As a founding member and official partner, we urge all Jeep owners to "Use common sense and stay on designated trails" and follow Tread Lightly! Guidelines, helping preserve the beauty of our landscape for generations to come. Call (800) 966-9900 or visit treadlightly.org to learn more.

(included with 4-speed

Delays vehicle from rolling back when

s Media Center 130 radio AM/FM/CD

Travel responsibly on designated roads and trails or in permitted areas.

Respect the rights of others, including private property owners and all recreational trail users, campers and others, to allow them to enjoy their recreational activities undisturbed.

Educate yourself by obtaining travel maps and regulations from public agencies, planning for your trip, taking recreation skills classes, and knowing how to use and operate your equipment safely.

Avoid sensitive areas such as meadows, lakeshores, wetlands and streams, unless on designated routes. This protects wildlife habitat and sensitive soils from damage.

Do your part by leaving the area better than you found it, properly dispose of waste, minimize the use of fire, avoid the spread of invasive species, restore degraded areas, and join a local enthusiast organization.

	Wrangler				Wrangler Unlimited				
	Sport		Sahara	Rubicon	Sport		Sahara	RHD	Rubicon
	В	S	G	R	С	S	G	U	R
WMA pacity, p <sup>(*)</sup> audio SIRIUS Phone —— WMA pacity, p <sup>(*)</sup> audio JS Traffic <sup>™</sup>			0	0			0		0
			0	0			0		0
	•	•			•	•		•	
/att amplifier-		0	•	•	0	0	•		•
ion ———	0	0	•	•	0	0	•		•
lress Sync," ctivity Group)—	Ρ	Ρ	Ρ	Ρ	Ρ	Ρ	Ρ		Ρ
tspot. par.	0	0	0	0	0	0	0	0	0
Side Steps, (Authentic	U	U	U	U	0	0	0	0	U
(Authentic	0	0			0	0			
formation eather-		0	0	0	0	0	0		0
Side Steps, d Chrome ance Group)	0	0	0	0	0	0	0		0
or Mirror Group)	0	0	0		0	0	0		
heated vn operation, requires	0	0	0		0	0	0		
element ——	0	0	•	0	0	•	•	•	•
Optional.									