



GSTURBO

Experience the GS Turbo. 2.0-liter in-line four-cylinder, twin-scroll-turbocharged engine with direct and port fuel injection and dual VVT-iW; 241 horsepower and 258 lb-ft torque; and eight-speed Sport Direct-Shift transmission with paddle shifters. Rear-wheel drive.

GS 350

Command control with the GS 350. 311-horsepower, 3.5-liter V6 engine with 280 lb-ft torque¹; and eight-speed Sport Direct-Shift transmission with paddle shifters (RWD) or six-speed paddle-shift transmission (AWD). Rear-wheel drive or available all-wheel drive.

GS 450h

Discover a hybrid without inhibitions. 3.5-liter Atkinson-cycle V6 with direct and port fuel injection; Lexus Hybrid Drive with 338 total system horsepower¹; and 34-MPG highway rating? Rear-wheel drive.

FSPORT MODELS

Take every GS to the next level with a more dynamic F SPORT-tuned suspension and bold styling that includes 19-inch alloy wheels, available Rioja Red leather-trimmed interior, F SPORT-tuned Adaptive Variable Suspension, available TORSEN® limited-slip differential, available Lexus Dynamic Handling with Dynamic Rear Steering, and 14-inch front brake rotors (RWD).

ALL-WEATHER DRIVE


The GS refuses to sacrifice style or confidence. Available on the GS 350 and GS 350 F SPORT models, all-wheel drive can help provide enhanced control across a wide range of road surfaces and conditions.



LUXURY THAT IGNITES

Inside and out, the 2017 GS is performance art at maximum speed. An aggressive, muscular exterior. A meticulously crafted driver's cockpit. The most advanced standard safety system ever featured on the GS. This is where luxury takes control.

GSh shown in Liquid Platinum. // Options shown.





Raw power has never felt so refined. Enhanced body rigidity and a lateral performance damper (GS 350 RWD) deliver a strikingly agile yet smooth ride.





PERFORMANCE THAT INSPIRES

What is the speed of vision? In pursuit of engineering a performance vehicle capable of taking the lead while taking a clear departure from the competition, Lexus chose the road less traveled. Because peak performance isn't measured by numbers alone. It's felt through countless hours on the open road and years in the lab—all to better understand the driver.

That's why the GS is uniquely designed to give drivers a feeling of unity with the road. Engineers achieved the optimal driving position by meticulously adjusting the angle of the steering column, steering wheel, paddle shifters, footrest and field of view. Lexus even studied human anatomy and kinetics alongside university researchers to develop an ergonomically precise driver's seat and a responsive ride without parallel. Achieving an intuitive, incendiary driving experience took years of research and development. Feeling the difference takes seconds.





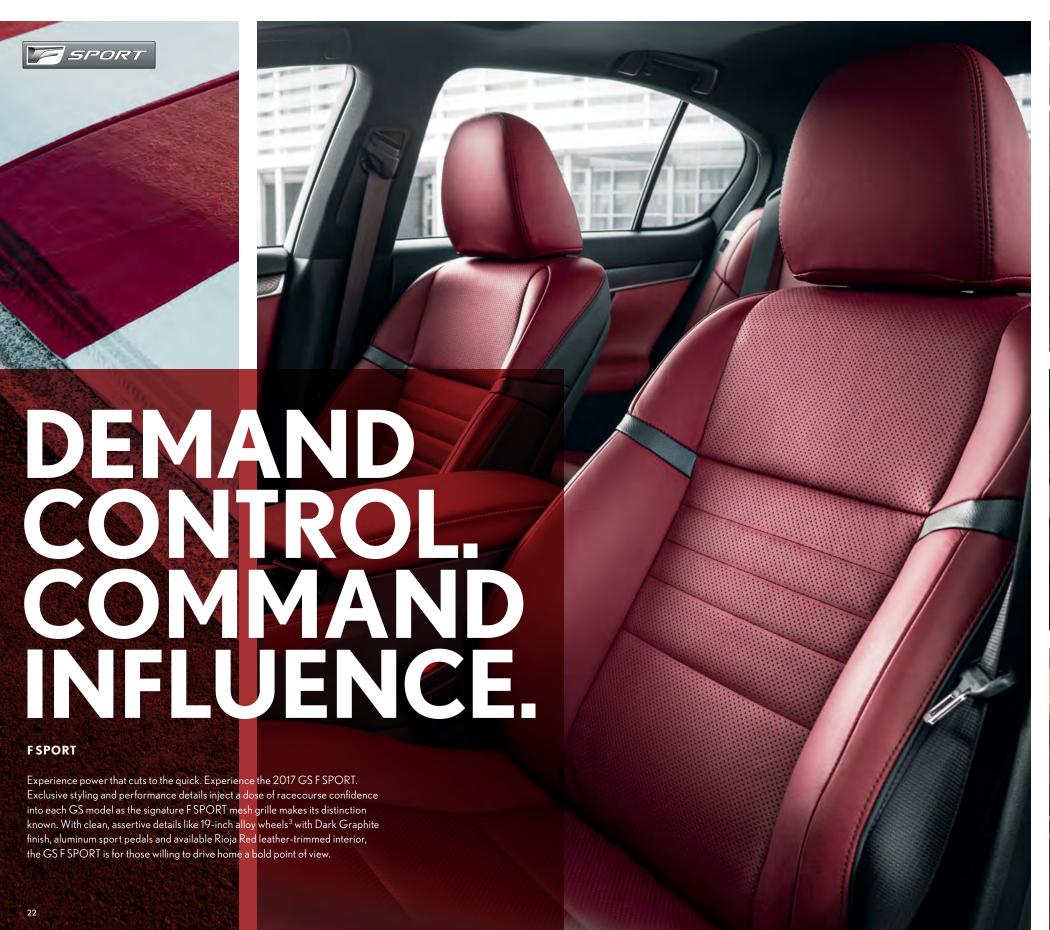






High performance, peak responsiveness and turbocharged acceleration—the GS Turbo triumphs as an evolution of Lexus performance. The 2.0-liter, in-line four-cylinder turbocharged engine is optimized for both power and efficiency. A twin-scroll turbocharger helps to deliver 241 horsepower¹ and 258 lb-ft of torque¹ starting at a low 1,650 rpm, as dual VVT-iW offers high-rpm power and Atkinsoncycle operation for enhanced fuel efficiency. And, unlike almost every other automaker in the world, Lexus chose not to outsource its turbocharger design. Going in-house, in-depth and in defiance of industry norms, Lexus engineers developed a heavy-metal, horse-powered work of art. GS shown in Atomic Silver. // Options shown.













A SHOW OF FORCE

DYNAMIC PERFORMANCE

Exclusive performance upgrades, including a track-honed suspension tuned by the same team behind the LFA supercar, help the GS F SPORT forge an unprecedented connection to the road. A new available limited-slip differential instantly distributes power to the rear wheel with the most grip to help enhance traction and control during cornering. The rearwheel drive GS F SPORT models also boast a standard Adaptive Variable Suspension, Variable Gear-Ratio Steering and 19-inch wheels 3 with staggered-width tires. And, to help you make the most of every curve, available Lexus Dynamic Handling with Dynamic Rear Steering (GS 350 F SPORT RWD) turns the front and rear wheels in the same or opposing directions depending on speed to help provide optimized agility and control.












Options shown. 2^{i}

THE ARTOF THE CHASE

DESIGNED TO DOMINATE THE SENSES

The 2017 GS was born into the future. Unapologetic styling and sleek performance-inspired details come together to challenge the category and channel the power of the open road. Muscular and confident exterior styling, evocative LED taillamps, available 19-inch, split-five-spoke alloy wheels³ and a dynamically designed interior with contrast stitching capture the imagination and command attention.









n with Black leather interior trim. // Options shown.



12.3-INCH MULTIMEDIA DISPLAY

Giving you the ability to see and do more, the available 12.3-inch high-resolution split-screen multimedia display provides immediate, simultaneous access to various systems, including Navigation⁷ with a full-screen map, and audio or climate controls. The system also greets you with a customizable image when the ignition button is pressed. The available voice-activated Navigation System⁷ offers up-to-date traffic and weather information, ⁸ 3-D city views, and simulated views of approaching highway junctions. In addition, it displays the current speed limit and can automatically identify nearby gas stations if you begin to run low on fuel.



HEADS-UP DISPLAY

The available full-color Heads-Up Display can project key information like audio, speed, current gear and rpm onto the windshield. It can even project an ECO indicator to help you drive in the most fuel-efficient way possible. Display information can also be adjusted to different heights.

INSTANT GRATIFICATION



MULTI-INFORMATION DISPLAY




LEXUS SAFETY SYSTEM+

Lexus Safety System+⁹ is among the most comprehensive safety systems ever offered on a Lexus. Featuring a Pre-Collision System¹⁰ with Pedestrian Detection,¹¹ All-Speed Dynamic Radar Cruise Control,¹² intelligent high-beam headlamps,¹³ Lane Keep Assist,¹⁴ and Lane Departure Alert¹⁵ with Steering Assist, this integrated suite of advanced technology is designed to help pave the way to a world with fewer collisions and better-informed drivers.

The full-color display within the gauge cluster allows you to quickly and easily read the data you need for optimum performance. In addition to basics like drive mode, shift position and odometer information, this on-dash display offers multimedia linkage so that you can view incoming calls, current song titles and more.







THE NEXT LEVEL OF CONVENIENCE

Available Lexus Enform¹⁷ elevates connected technology into a new era of concierge-level convenience. From emergency assistance to a live destination specialist and more, our premium suite of connected technology offers peace of mind with every drive.





Whether you're involved in an accident, your vehicle is stolen, or the unexpected occurs, assistance can be sent directly to your vehicle's GPS location.¹⁸



SERVICE CONNECT

Keeping up with your vehicle's health has never been easier. Get updates on everything from fuel level and mileage, to maintenance alerts and more via e-mail or the mobile app.¹⁹



REMOTE

The Lexus Enform Remote²⁰ mobile app helps you lock and unlock doors, start the engine, resume climate settings, find your vehicle in a parking lot and monitor guest drivers.



DESTINATIONS

Get directions and destinations delivered by a real person with 24-hour, en-route navigation assistance.¹⁷



APP SUITE

Search local listings, stream music, place restaurant reservations, buy movie tickets and more—all from the center console.¹⁷

GS TURBO / GS TURBO F SPORT GS 350 / GS 350 F SPORT GS 450h / GS 450h F SPORT TOTAL SYSTEM HP1 3.5-LITER ENGINE 3.5-LITER ENGINE + **CHARGED ENGINE** LEXUS HYBRID DRIVE AWD RWD RWD **RWD** STANDARD STANDARD STANDARD 8-SPEED 8-SPEED SPORT DIRECT-SHIFT AUTOMATIC TRANSMISSION SPORT DIRECT-SHIFT PADDLE-SHIFT AUTOMATIC TRANSMISSION PADDLE-SHIFT ELECTRONICALLY CONTROLLED CONTINUOUSLY VARIABLE TRANSMISSION AUTOMATIC TRANSMISSION CTY EST. CTY EST. CTY EST. MPG² MPG² HWY EST. HWY EST. **HWY** EST. MPG² **CMB CMB** EST. MPG² MPG² GS 450h / GS 450h F SPORT GS TURBO / GS TURBO F SPORT GS 350 / GS 350 F SPORT FUEL ECONOMY CITY/HIGHWAY/COMBINED RATINGS²

OVERALL LENGTH 192.1 IN / WHEELBASE 112.2 IN / WIDTH 72.4 IN (MIRRORS FOLDED) / HEIGHT 57.3 IN (RWD) 57.9 IN (AWD)

DIMENSIONS

STANDARD ON FVFRY GS

SmartAccess^{21,22} with push-button Start/Stop

Dual-zone automatic climate control with interior air filter and smog sensor

Power tilt-and-telescopic steering column

Lexus Memory System for driver's seat

Power moonroof

Electrochromic (auto-dimming) mirrors and power-folding outside mirrors

Lexus 12-speaker Premium Sound System

Lexus Display²³ Audio

10-way power-adjustable front seats

Drive Mode Select

Remote Touch²³

Subscription-free Traffic and Weather updates⁸ via HD Radio™⁸

Bluetooth®24 and USB smartphone connectivity

Backup camera²⁵

Siri® Eyes Free²⁶

Lexus Safety System+9 including Pre-Collision System (PCS)10 with Pedestrian Detection,11 All-Speed Dynamic Radar Cruise Control,12 intelligent high-beam headlamps,13 Lane Keep Assist,14 and Lane Departure Alert15 with Steering Assist

Lexus Enform Safety Connect, Service Connect on A Remote²⁰ app. Complimentary for the first year of ownership

LED headlamps and LED daytime running lights (DRL)

Complimentary maintenance services (please refer to the *Warranty and Services Guide* for details)

Premium Triple-Beam LED headlamps Adaptive Front Lighting System²⁷ (GS 350)

Intuitive Parking Assist²⁸

Power open/close trunk

Heated steering wheel

Mark Levinson Premium Surround Sound Audio System

Heads-Up Display

Orange brake calipers (GS F SPORT RWD, GSh F SPORT)

Lexus Dynamic Handling with Dynamic Rear Steering (GS 350 F SPORT RWD, standard on GSh F SPORT)

TORSEN® limited-slip differential4 (GS 350 F SPORT RWD)

INDIVIDUAL OPTIONS

DELIVERY AND TECHNOLOGY SPECIALISTS

To help you get the most out of these and other Lexus features, a Vehicle Delivery Specialist will walk you through nearly every setting and function you desire. And to answer questions that arise after delivery, a Vehicle Technology Specialist can offer expert guidance in person or without you ever leaving the driveway via camera-enabled iPad^{®29} apps like FaceTime.^{®30} Learn more about these complimentary services at lexus.com/specialists.

40













PACKAGES

PREMIUM PACKAGE (Available on GS Turbo and GS 350 AWD, standard on GS 350 RWD and GS 450h)

Leather-trimmed interior (GS 350 AWD)

- A Power rear sunshade
- B Heated front seats (standard on GS 350 AWD)

Ventilated front seats

Rain-sensing wipers

LUXURY PACKAGE (Available on GS 350)

Includes Premium Package, plus:

Drive Mode Select adds Sport S/S+ modes

Adaptive Variable Suspension (AVS)

19-inch split-five-spoke alloy wheels³

C Embossed-stitch, perforated semi-aniline leather-trimmed interior

Gray Sapele wood with Aluminum interior trim

Heated wood- and leather-trimmed steering wheel

Heated rear seats

18-way power-adjustable front seats with butterfly headrests

Lexus Memory System for front passenger seat

D Three-zone automatic climate control

Rear-door and power rear-window sunshades

NAVIGATION PACKAGE

Navigation System⁷ with Lexus Enform App Suite¹⁷

E 12.3-inch high-resolution split-screen multimedia display

Voice command

Lexus Enform Destinations.⁷⁷ Complimentary for the first year of ownership

COLD WEATHER PACKAGE (Available on GS 350 AWD)

Headlamp washers

Windshield wiper de-icer

Water-repellent front-door glass

F F S P O R T

Includes Premium Package, plus:

Drive Mode Select adds Sport S/S+ modes

19-inch split-five-spoke alloy wheels³ with Dark Graphite finish

F SPORT-tuned Adaptive Variable Suspension (AVS)

Variable Gear-Ratio Steering (VGRS) (GS 350 RWD, GS 450h)

14.0-inch, two-piece front brake rotors with monoblock four-piston calipers (RWD)

LFA-inspired instrumentation

F SPORT front seats with enhanced bolsters

16-way power-adjustable driver's seat

F SPORT interior details including black headliner, Naguri Aluminum trim and aluminum sport pedals

F SPORT exterior styling including unique front bumper, upper and lower grille inserts, rear valance and rear spoiler

WHEELS

17-in

NINE-SPOKE ALLOY WHEELS³

STANDARD GS TURBO

18-in

FIVE-SPOKE ALLOY WHEELS³

AVAILABLE GS TURBO STANDARD GS 350, GS 450h

19-in

SPLIT-FIVE-SPOKE ALLOY WHEELS³

STANDARD LUXURY PACKAGE

19-in

F SPORT SPLIT-FIVE-SPOKE ALLOY WHEELS³

STANDARD GS F SPORT

ACCESSORIES

G REAR LIP SPOILER

Enhance the bold aerodynamic presence of your vehicle with a trunk-mounted lip spoiler color-keyed to precisely match your vehicle.

H ILLUMINATED DOOR SILLS

Heighten the thrill of stepping into your Lexus with illuminated door sills for the driver and front passenger doors.

CARPET TRUNK MAT

Keep your trunk looking like new.

J ALL-WEATHER FLOOR MATS³¹

Durable channels help keep moisture, dirt and debris from marring the carpet.

K GLASS BREAKAGE SENSOR

Wrap your Lexus in a force field of security. The Lexus glass breakage sensor helps deter theft.














INTERIOR & TRIM

GS ← GSh ▲ GS/GShFSPORT ■

EXTERIOR

*Additional charge

WARRANTY Four-year/50,000-mile Lexus Limited Warranty. Six-year/70,000-mile Powertrain Warranty. Six-year/unlimited-mileage Corrosion Perforation Warranty. Eight-year/100,000-mile Hybrid System Warranty. All warranties with zero deductible. See the GS Warranty and Services Guide at your Lexus dealer for details.

DISCLOSURES 1. Ratings achieved using the required premium unleaded gasoline with an octane rating of 91 or higher. If premium fuel is not used, performance will decrease. 2. Preliminary mileage estimates determined by Lexus. EPA mileage estimates not available at time of publishing. Actual mileage will vary. 3. 17-, 18- or 19- in performance tires are expected to experience greater tire wear than conventional tires. Tire life may be substantially less than 20,000 miles (17-in) or 15,000 miles (18-in or 19-in), depending upon driving conditions. 4. TORSEN® is a registered trademark of Zexel Torsen, Inc. 5. Ultrasonic Blue Mica 2.0 available for an additional charge. 6. Performance figures are for comparison only and were obtained with prototype vehicles by professional drivers using special safety equipment and procedures. Do not attempt. 7. Be sure to obey traffic regulations and maintain awareness of road and traffic conditions at all times. Availability & accuracy of the information provided by the Navigation System is dependent upon many factors. Use common sense when relying on information provided. Services & programming subject to change. Services not available in every city or roadway. Updates may be available from your dealer at an additional cost. See Owner's Manual for details. 8. HD RadioTM Technology manufactured under license from iBiquity Digital Corporation U.S. and Foreign Patents. HD RadioTM and the HD, HD Radio, and "Arc" logos are proprietary trademarks of iBiquity Digital Corp. 9. Drivers should always be responsible for their own safe driving. Please always pay attention to your surroundings and drive safely. Depending on the conditions of roads, vehicles, weather, etc., the system(s) may not work as intended. See Owner's Manual for details. 10. The Lexus Safety System + Pre-Collision System is designed to help avoid or reduce the crash speed and damage in certain frontal collisions only. It is not a substitute for safe and attentive driving. System effectiveness depends on many factors, such as speed, driver input and road conditions. See Owner's Manual for details. 11. The Pedestrian Detection System is designed to detect a pedestrian ahead of the vehicle, determine if impact is imminent and help reduce impact speed. It is not a substitute for safe and attentive driving. System effectiveness depends on many factors, such as speed, size and position of pedestrians, driver input and weather, light and road conditions. See Owner's Manual for details. 12. Dynamic Radar Cruise Control is designed to assist the driver and is not a substitute for safe and attentive driving practices. System effectiveness depends on many factors, such as weather, traffic and road conditions. See Owner's Manual for details. 13. Intelligent high beams operate at speeds above 21 mph. Factors such as dirty windshield, weather, lighting & terrain limit effectiveness, requiring driver to manually operate the high beams. See Owner's Manual for details. 14. Lane Keep Assist is designed to read lane markers under certain conditions. It provides a visual and audible alert and slight steering force when lane departure is detected. It is not a collision-avoidance system or a substitute for safe and attentive driving. Effectiveness depends on many factors. See Owner's Manual for details. 15. Lane Departure Alert with Steering Assist is designed to read lane markers under certain conditions. It provides a visual and audible alert and slight steering force when lane departure is detected. It is not a collision-avoidance system or a substitute for safe and attentive driving. Effectiveness depends on many factors. See Owner's Manual for details. 16. Mark Levinson® is a registered trademark of Harman International Industries, Inc. 17. Be sure to obey traffic regulations and maintain awareness of road and traffic conditions at all times. Apps/services vary by phone/carrier; functionality depends on many factors. Select apps use large amounts of data; you are responsible for charges. Apps & services subject to change. See lexus.com/enform for details. 18. Contact with the response center may not be available in all areas. Service Agreements required. A variety of subscription terms available; charges will vary. 19. Information provided is based on the last time data was collected from the vehicle and may not be up to date. System functionality depends on vehicle connectivity. 20. Use only if aware of circumstances surrounding the vehicle, and it is legal & safe to do so (e.g., car uncovered in open area, no people or pets in or nearby). If vehicle has not been driven for over a week, services will not be available until next time vehicle is started. Functionality depends on many factors, such as vehicle and smartphone connectivity. See usage precautions, service limitations & Owner's Manual. Data charges may apply. Registration, app download are required. Must have an active Safety Connect subscription. Annual fee required after 1-year trial. 21. The SmartAccess system may interfere with some pacemakers or cardiac defibrillators. If you have one of these medical devices, please talk to your doctor to see if you should deactivate this system. 22. The engine immobilizer is a state-of-the-art anti-theft system. When you insert your key into the ignition switch or bring a Smart Access fob into the vehicle, the key transmits an electronic code to the vehicle. The engine will only start if the code in the transponder chip inside the key/fob matches the code in the vehicle's immobilizer. Because the transponder chip is embedded in the key/fob, it can be costly to replace. If you lose a key or fob, your Lexus dealer can help. Alternatively, you can find a qualified independent locksmith to perform high-security key services by consulting your local Yellow Pages or by contacting www.aloa.org. 23. Be sure to obey traffic regulations and maintain awareness of road and traffic conditions. 24. Concentrating on the road should always be your first priority while driving. Do not use the hands-free phone system if it will distract you. The $Bluetooth^{\otimes}$ word mark and logos are registered trademarks owned by Bluetooth SIG, Inc. and any use of such marks by Lexus is under license. A compatible Bluetooth-enabled phone must first be paired. Phone performance depends on software, coverage & carrier. 25. The backup camera does not provide a comprehensive view of the rear area of the vehicle. You should also look around outside your vehicle and use your mirrors to confirm rearward clearance. Environmental conditions may limit effectiveness and view may become obscured. See Owner's Manual for details. 26. Always drive safely, obey traffic laws & focus on the road while driving. Siri® is available only on iPhone® 4s or later, iPad® w/Retina® display, iPad® mini, & iPod® touch (5th gen.) & requires Internet access. Siri® is not available in all languages or all areas & Toda while diffusion in the savailable only of the commands are not accessible in the vehicle. Data charges may apply. See Apple.com & phone carrier for details Stiri® is a resistered trademark of Apple Inc. 27. The Adaptive Front Lighting System helps improve vision at night. Situations such as dirty windshield, rapidly changing light conditions or hilly terrain will limit effectiveness, requiring the driver to manually turn off. See Owner's Manual for details. 28. Do not rely exclusively on the Intuitive Parking Assist system. Always look over your shoulder and use your mirrors to confirm clearance. System effectiveness depends on many factors. See Owner's Manual for details. 29. iPhone® and iPad® are registered trademarks of Apple Inc. All rights reserved. 30. FaceTime® is a registered trademark of Apple Inc. All rights reserved. 31. This floor mat was designed specifically for use in your model and model year vehicle and SHOULD NOT be used in any other vehicle. To avoid potential interference with pedal operation, each mat must be secured with its fasteners. Do not install a floor mat on top of an existing floor mat.

Lexus strives to build vehicles to match customer interest, and thus they typically are built with popular options and option packages. Not all options/packages are available separately, and some may not be available in all regions of the country. See lexus.com for information about options/packages commonly available in your area. If you would prefer a vehicle without any or with different options, contact your dealer to check for current availability or the possibility of placing a special order. Specifications, features, equipment, technical data, performance figures, options, and color and trim are based upon information available at time of printing, are subject to change without notice, and are for mainland U.S.A. vehicles only. Some vehicles shown with available equipment. See your Lexus dealer for details. Lexus reminds you to wear seatbelts, secure children in rear seat, obey all traffic laws and drive responsibly. For more information, call 800-USA-LEXUS (872-5398) or visit lexus.com. To learn more about your financing options, contact your Lexus dealer or call Lexus Financial Services at 800-874-7050.

GSTURBO

741

HP¹
2.0-LITER IN-LINE 4
TURBOCHARGED ENGINE

GS 350

HP1

311

3.5-LITER V6 ENGINE

GS 450h

338

TOTAL SYSTEM HP1
3.5-LITER V6 ENGINE
+ LEXUS HYBRID DRIVE

