

WATCH HOW FAST IT BLOWS BY PRECONCEIVED NOTIONS.









# JUST GETTING FROM A TO B IS OBVIOUSLY NOT THE POINT.

As rewarding as it is to commute or run errands in, the IS is really designed for the bold pursuit of pleasure. There are reminders at every turn. The snug cockpit feel of the interior. Bolstered seats wrapped in leather trim. The fully loaded sound of the available Mark Levinson® Premium Surround Sound Audio System.³ Even the available Navigation System¹ is geared for exhilaration. Our most advanced yet, it can be controlled with casual speech through the available voice-command system. And, should you opt



for available Lexus Enform<sup>TM4,5</sup> with Safety Connect,<sup>TM4,6</sup> a live agent is available 24/7 to assist with everything from finding destinations to sending emergency services to your location. Learn more at lexus.com/IS/enform.














# REMARKABLE HOW MOTIVATING G-FORCES CAN BE.

#### RACE-INSPIRED INSTRUMENT PANEL

Electroluminescent tachometer and speedometer needles illuminate from base to tip and sweep across their dials at the engine's start. The outer rings can also be set to glow amber or red when the vehicle reaches a specified speed or RPM. Available paddle shifters mounted on the steering wheel push drivers even closer to the track.







#### **PUSH-BUTTON START**

Press the brake pedal and the IS's ignition button glows green, meaning the engine is primed and ready to growl. With a simple push of the button, you're off.

#### ALUMINUM SPORT PEDALS

The design of the IS 350 and IS 250 was inspired by the world of racing. Available aluminum sport pedals (IS sedan, ISF), dual chrome exhaust tips (IS sedan, ISC) and an adjustable RPM shift light all contribute to the vehicle's iconic race-like style.



THE FULL LINE

OF F-SPORT

PERFORMANCE ACCESSORIES



SPORT

In addition to the many typical options and accessories for the IS Line, you

can also customize performance and appearance with Lexus-approved IS F-Sport<sup>TM9\*</sup> Accessories. Meant for performance enthusiasts, they can provide more power, agility and style for your speed machine.







This stainless-steel system with polished mufflers and double-wall polished tips replaces the stock assembly from the axle rearward—giving full range to the deep throaty roar of your IS engine.

## // BILSTEIN® SHOCK ABSORBER SET

Bilstein's unique monotube high-pressure nitrogen gas system offers consistent dampening action during intense driving. By preventing aeration of the fluids, the shocks increase suspension control, slightly firm the ride quality and can help improve overall handling.



Finished in F-Sport<sup>9</sup> blue with white logos, upgraded brakes<sup>10</sup> help improve fade resistance during repeated, demanding use. They also offer a firmer pedal feel and help improve stopping distance by an average of almost 10% when used with other F-Sport<sup>9</sup> Accessories.



#### // QUICKSHIFTER KIT

By altering the pivot point of the shift lever, quicker gear changes are made possible with little increased effort—performance enthusiasts will appreciate the more responsive feel of the manual transmission.



#### // LOWERING SPRING SET

F-Sport<sup>9</sup> springs are designed to dramatically lower ride height. By dropping the vehicle's center of gravity they enhance handling by reducing body sway during maneuvering—improving slalom course times by an average of 10%, when properly equipped. The progressive-rate coils offer excellent ride quality, can help improve overall handling, and can be used with the original shocks or the F-Sport<sup>9</sup> shock upgrade. A low, menacing stance is an added bonus.

Visit **f-sport.com** to view all F-Sport<sup>9</sup> Accessories:

// PERFORMANCE EXHAUST SYSTEM

// BILSTEIN® SHOCK ABSORBER SET

// FRONT- AND REAR-BRAKE UPGRADES<sup>10</sup>

// QUICKSHIFTER KIT (M/T)

// LOWERING SPRING SET

// PERFORMANCE CLUTCH SET

// PERFORMANCE AIR INTAKE<sup>11</sup>

// CARBON FIBER ENGINE COVER

// UNDER CHASSIS BRACE

// SWAY BAR SET (AWD+RWD)

//19-IN FORGED ALLOY WHEELS (RWD)<sup>12</sup>
// CARBON FIBER LEATHER SHIFT KNOB
// EMBROIDERED LOGO FLOOR MATS

\*Please see dealer for F-Sport Accessories availability. F-Sport by Lexus USA.

# IS + IS C WHEELS



17-in 10-spoke alloy wheels<sup>12</sup> STANDARDIS



18-in split-five-spoke alloy wheels<sup>12</sup> AVAILABLE IS (RWD)



18-in G-Spider alloy wheels  $^{12}$ AVAILABLE IS, IS C



18-in ISP Mode alloy wheels<sup>12</sup> AVAILABLE IS, IS C



19-in (RWD) or 18-in (AWD) F-Sport<sup>9</sup> forged alloy wheels<sup>12</sup> AVAILABLE IS, IS C



17-in 10-spoke alloy wheels<sup>12</sup> STANDARDISC



18-in five-spoke alloy wheels<sup>12</sup> AVAILABLEISC

# IS + IS C BODY AND DIMENSIONS

#### **HIPROOM** front/rear

54.1/53.7 in (1,374/1,364 mm) (IS) 54.3/43.3 in (1,379/1,101 mm) (ISC)

#### SHOULDER ROOM front/rear

54.4/52.7 in (1,382/1,339 mm) (IS) 54.2/44.7 in (1,378/1,136 mm) (ISC)



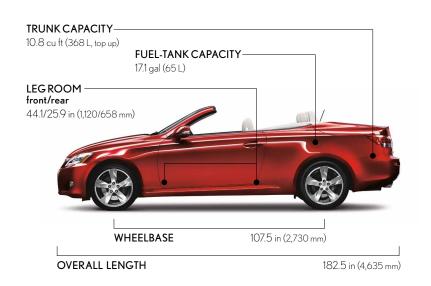
# HEIGHT

55.7 in (1,415 mm) (ISC) 56.1 in (1,425 mm) (IS RWD) 56.7 in (1.440 mm) (IS AWD)



WIDTH 70.9 in (1,800 mm)

# TRUNK CAPACITY-13.0 cu ft (368 L) **FUEL-TANK CAPACITY** 17.1 gal (65 L) LEGROOMfront/rear 43.9/30.6 in (1,115/777 mm) WHEELBASE 107.5 in (2,730 mm) OVERALL LENGTH 180.3 in (4,580 mm)



# IS + IS C ENGINE

	IS 350 + IS 350 C
TYPE	$60^oV6$ , aluminum block and heads, direct and port fuel injection
DISPLACEMENT	3.5 liters (210 cubic inches)
VALVETRAIN	Four cam, four valves per cylinder, with dual Variable Valve Timing with intelligence (VVT-i)
COMPRESSION RATIO	11.8:1
HORSEPOWER AT RPM	306 hp @ 6,400 <sup>7</sup>
TORQUE AT RPM	277 lb-ft @ 4,800 <sup>7</sup>
<b>EMISSION RATING</b>	Certified Ultra-Low Emission Vehicle (ULEV II)
	IS 250 + IS 250 C
TYPE	$60^{\circ}V6$ , aluminum block and heads, direct fuel injection
DISPLACEMENT	2.5 liters (152 cubic inches)
VALVETRAIN	Four cam, four valves per cylinder, with dual Variable Valve Timing with intelligence (VVT-i)
COMPRESSION RATIO	12.0:1

# IS + IS C DRIVETRAIN

HORSEPOWER AT RPM

TORQUE AT RPM

**EMISSION RATING** 

IS	350-	⊦IS3	50 C

204 hp @ 6,400<sup>7</sup>

185 lb-ft @ 4,8007

DRIVE WHEELS Rear-wheel drive (RWD)

TRANSMISSION Six-speed paddle-shift-sequential automatic

Electronically Controlled Transmission with

Certified Ultra-Low Emission Vehicle (ULEV II)

intelligence (ECT-i)

## IS 250 + IS 250 C

DRIVE WHEELS Rear-wheel drive (RWD) Available all-wheel drive IS250 AWD

TRANSMISSION Six-speed manual transmission (standard with RWD)

> Six-speed paddle-shift-sequential automatic Electronically Controlled Transmission with intelligence (ECT-i) (Available with RWD,

standard with AWD)

# IS + IS C GENERAL

TYPE is	Five-passenger luxury sport sedan
ISC	Four-passenger retractable hardtop luxury sport coupe
CURB WEIGHT 15 350 A/T	3,527 lb (1,600 kg)
IS 250 RWD A/T	3,435 lb (1,558 kg)
IS 250 RWD M/T	3,455 lb (1,567 kg)
IS 250 AWD A/T	3,651 lb (1,656 kg)
IS 350 C A/T	3,880 lb (1,760 kg)
IS 250 C A/T	3,814 lb (1,730 kg)
IS 250 C M/T	3,840 lb (1,742 kg)

# IS + IS C PERFORMANCE

	IS 350 + IS 350 C
0-60 MPH ACCELERATION IS 350 IS 350 C	5.6 seconds <sup>7,8</sup> 5.8 seconds <sup>7,8</sup>
1/4-MILE ACCELERATION IS 350 C	14.0 seconds <sup>7,8</sup> 14.1 seconds <sup>7,8</sup>
TOPTRACK SPEED IS 350 (electronically limited) IS 350 C	143 mph <sup>7,8</sup> 141 mph <sup>7,8</sup>
EPA FUEL ECONOMY ESTIMATES (city/highway) IS 350 + IS 350 C	18/25 mpg <sup>13</sup>
AERODYNAMIC DRAG COEFFICIENT 15 350 C	0.28 0.29
TURNING CIRCLE IS 350 + IS 350 C	33.5 ft
	IS 250 + IS 250 C
0-60 MPH ACCELERATION	7.9 seconds <sup>7,8</sup> 8.3 seconds <sup>7,8</sup> 8.4 seconds <sup>7,8</sup>
1/4-MILE ACCELERATION IS 250 A/T IS 250 M/T IS 250 AWD + IS 250 C A/T IS 250 C M/T	16.1 seconds <sup>7,8</sup> 16.2 seconds <sup>7,8</sup> 16.4 seconds <sup>7,8</sup> 16.5 seconds <sup>7,8</sup>
TOP TRACK SPEED IS 250 A/T (electronically limited) IS 250 M/T IS 250 AWD + IS 250 C A/T IS 250 C M/T	140 mph <sup>7,8</sup> 143 mph <sup>7,8</sup> 131 mph <sup>7,8</sup> 134 mph <sup>7,8</sup>
EPA FUEL ECONOMY ESTIMATES (city/highway) IS 250 A / T + IS 250 C A / T	21/29 <sup>13</sup>
IS 250 M/T + IS 250 C M/T IS 250 AWD	18/26 <sup>13</sup> 20/26 <sup>13</sup>

# IS + IS C CHASSIS

WHEELS AND TIRES

SUSPENSION	Front: Independent, double-wishbone with coil springs, monotube gas-pressured shock absorbers and hollow stabilizer bar
	Rear: Independent, multi-link with coil springs, inverted monotube gas-pressurized shock absorbers and stabilizer bar
STEERING	Electronic Power Steering (EPS) system
BRAKES	Four-wheel power-assisted discs with four-sensor, four-channel Anti-lock Braking System (ABS), Electronic Brakeforce Distribution (EBD) and Brake Assist <sup>14</sup>
	Four-piston front calipers, 13.1-in front, 12.2-in rear ventilated discs (IS 350, IS 350 C)
	11.6-in ventilated front, 11.4-in solid rear discs (IS 250)
	11.6-in ventilated front, 12.2-in rear ventilated discs (IS 250 C)

245/45VR17 (rear) (RWD) or 225/45VR17 (front and rear) (AWD) all-season tires<sup>12</sup> Available: 18-in alloy wheels with 225/40YR18 (front)/ 255/40YR18 (rear) summer (IS), all-season

Standard: 17-in alloy wheels with 225/45VR17 (front)/

(IS, ISC) or run-flat (ISC) tires<sup>12,15</sup> (RWD)

# **IS F** FNGINF

90° V8, aluminum block and heads, direct and port fuel injection

DISPLACEMENT 5.0 liters (303 cubic inches)

VALVETRAIN Four cam, four valves per cylinder,

371 lb-ft @ 5.2007

with dual Variable Valve Timing with intelligence (VVT-i) and Electronic

Intake Valve Timing (VVT-iE)

**COMPRESSION RATIO** 

TORQUE AT RPM

HORSEPOWER AT RPM 416 hp @ 6.6007

> **EMISSION RATING** Certified Ultra-Low Emission Vehicle

> > (ULEV II)

# **IS F** DRIVETRAIN

DRIVE WHEELS

Rear-wheel drive (RWD) with TORSEN® limited-slip center differential<sup>16</sup>

TRANSMISSION

Eight-speed Sport Direct-Shift automatic transmission with paddle shifters and Manual mode

170 mph<sup>7,8</sup>

# **IS F** PERFORMANCE

0-60 MPH ACCELERATION 4.6 seconds<sup>7,8</sup>

1/4-MILE ACCELERATION 13.0 seconds<sup>7,8</sup>

TOP TRACK SPEED

(electronically limited)

**EPA FUEL ECONOMY ESTIMATES** 16/23 mpg<sup>13</sup>

(city/highway

AERODYNAMIC DRAG COEFFICIENT 0.30

> TURNING CIRCLE 33.5 ft

# IS F WHFFI



19-in forged alloy wheels<sup>12</sup> STANDARD

# **IS F** GENERAL

TYPF Five-passenger high-performance luxury

sport sedan

CONSTRUCTION Welded-steel unibody **CURB WEIGHT** 3,780 lb (1,715 kg)

# IS F BODY AND DIMENSIONS

**HEIGHT** 


37.2/36.7 in (945/932 mm)

**HEADROOM** SHOULDER ROOM front/rear front/rear

54.4/52.7 in (1.382/1.339 mm)

**HIPROOM** front/rear





# **IS F** CHASSIS

SUSPENSION

Front: Independent, double-wishbone with high-mount upper arms, coil springs, monotube gas-pressured shock absorbers and hollow

stabilizer bar

Rear: Independent, multi-link with low-mount upper arms, coil springs, monotube gas-pressurized shock absorbers and stabilizer bar

STEERING

Electronic Power Steering (EPS) system

BRAKES

Four-wheel power-assisted discs manufactured by Brembo.<sup>®17</sup> with four-sensor, four-channel Anti-lock Braking System (ABS), Electronic Brakeforce Distribution (EBD) and Brake Assist<sup>14</sup>

Front: 14.2-in drilled rotors with six-piston-opposed aluminum

calipers, high-friction brake pads<sup>17</sup>

Rear: 13.6-in drilled rotors with two-piston-opposed aluminum

calipers, high-friction brake pads<sup>17</sup>

WHEELS AND TIRES

19 x 8.0-in forged alloy wheels manufactured by BBS with 225/40YR19 (front)/255/35YR19 (rear) summer tires<sup>12</sup>

# IS PACKAGES\*

#### NAVIGATION SYSTEM/MARK LEVINSON AUDIO PACKAGE

HDD Navigation System<sup>1</sup> including voice command, color LCD display with integrated backup camera, 18 XM NavTraffic, @1,19 XM NavWeather, TM1,19 XM® Sports and Stocks 1,19 complimentary 90-day trial subscription and Enhanced Bluetooth® technology<sup>20</sup>

Lexus Enform<sup>4,5</sup> with Safety Connect<sup>4,6</sup> offers Destination Assist, eDestination, Automatic Collision Notification, Stolen Vehicle Location, Emergency Assistance Button (SOS) and Enhanced Roadside Assistance<sup>21</sup> services

Mark Levinson 14-speaker, 300-watt @ less than 0.1% THD, 20-20,000 Hz<sup>22</sup> Premium Surround Sound Audio System<sup>3</sup> with 7.1 architecture and in-dash, singlefeed, six-disc DVD/CD auto-changer

#### **PREMIUM PACKAGE**

Espresso or dark gray bird's-eye maple interior trim

Perforated leather-trimmed interior with heated and ventilated front seats

#### LUXURY PACKAGE

Power tilt-and-telescopic steering column

Lexus Memory System to control power driver's and front passenger's seats (except lumbar), outside mirrors and steering wheel

Electrochromic (auto-dimming) outside mirrors with auto tilt-down in reverse

Illuminated door-sill scuff plates

Espresso or dark gray bird's-eye maple interior trim

Perforated semi-aniline leather-trimmed interior with heated and ventilated front seats

Power rear sunshade

Bi-Xenon<sup>™</sup> High-Intensity Discharge (HID) headlamps and Adaptive Front Lighting System (AFS)

Rain-sensing intermittent windshield wipers with mist cycle

# LUXURY PACKAGE WITH 18-IN WHEELS (RWD ONLY)

Includes all Luxury Package contents plus:

18-in split-five-spoke alloy wheels<sup>12</sup> with all-season tires<sup>12</sup>

#### SPORT PACKAGE (IS 350 ONLY)

18-in split-five-spoke alloy wheels<sup>12</sup> with summer tires<sup>12</sup>

Sport-tuned suspension

Aluminum sport pedals and door-sill scuff plates

Power tilt-and-telescopic steering column

Lexus Memory System to control power driver's and front passenger's seats (except lumbar), outside mirrors and steering wheel

Electrochromic (auto-dimming) outside mirrors with auto tilt-down in reverse

Perforated semi-aniline leather-trimmed interior with heated and ventilated front seats

Bi-Xenon High-Intensity Discharge (HID) headlamps and Adaptive Front Lighting System (AFS)

Rain-sensing intermittent windshield wipers with mist cycle

# IS F PACKAGES\*

#### NAVIGATION SYSTEM/MARK LEVINSON AUDIO PACKAGE

HDD Navigation System<sup>1</sup> including voice command, color LCD display with integrated backup camera, <sup>18</sup> XM NavTraffic, <sup>1,19</sup> XM NavWeather, <sup>1,19</sup> XM Sports and Stocks <sup>1,19</sup> complimentary 90-day trial subscription and Enhanced Bluetooth technology<sup>20</sup>

Lexus Enform<sup>4,5</sup> with Safety Connect<sup>4,6</sup> offers Destination Assist, eDestination, Automatic Collision Notification, Stolen Vehicle Location, Emergency Assistance Button (SOS) and Enhanced Roadside Assistance<sup>21</sup> services

Mark Levinson 14-speaker, 300-watt @ less than 0.1% THD, 20-20,000 Hz<sup>22</sup> Premium Surround Sound Audio System<sup>3</sup> with 7.1 architecture and in-dash, singlefeed, six-disc DVD/CD auto-changer

# ISC PACKAGES\*

#### **LUXURY PACKAGE**

Perforated semi-aniline leather trim

Heated and ventilated front seats

Lexus Memory System to control power driver's and front passenger's seats (except lumbar), outside mirrors and steering wheel

Rain-sensing intermittent windshield wipers with mist cycle

Electrochromic (auto-dimming) outside mirrors with auto tilt-down in reverse

Dark gray bird's-eye maple interior trim

Bi-Xenon High-Intensity Discharge (HID) headlamps

Adaptive Front Lighting System (AFS)

Illuminated door-sill scuff plates

One-touch power slide/fold/return front seats for easier rear-seat access

# LUXURY PACKAGE WITH TWO-TONE BLUE/ALABASTER INTERIOR TRIM

Includes all Luxury Package contents plus:

Perforated semi-aniline Blue leather-trimmed seats with Alabaster inserts

#### NAVIGATION SYSTEM/MARK LEVINSON AUDIO PACKAGE

HDD Navigation System<sup>1</sup> including voice command, color LCD display with integrated backup camera, 18 XM NavTraffic, 1,19 XM NavWeather, 1,19 XM Sports and Stocks 1,19 complimentary 90-day trial subscription and Enhanced *Bluetooth* technology<sup>20</sup>

Lexus Enform<sup>4,5</sup> with Safety Connect<sup>4,6</sup> offers Destination Assist, eDestination, Automatic Collision Notification, Stolen Vehicle Location, Emergency Assistance Button (SOS) and Enhanced Roadside Assistance<sup>21</sup> services

Mark Levinson 12-speaker, 270-watt @ less than 0.1% THD, 20-20,000 Hz<sup>22</sup> Premium Surround Sound Audio System<sup>3</sup> with 5.1 architecture and in-dash, singlefeed, six-disc DVD/CD auto-changer

# OPTIONS\*

#### IS. IS CAND IS F

Intuitive Parking Assist

 $HDD\ Navigation\ System^1 including\ voice\ command,\ color\ LCD\ display\ with$ integrated backup camera, <sup>18</sup> XM NavTraffic, <sup>1,19</sup> XM NavWeather, <sup>1,19</sup> XM Sports and Stocks<sup>1,19</sup> complimentary 90-day trial subscription and Enhanced *Bluetooth* technology<sup>20</sup>

Lexus Enform<sup>4,5</sup> with Safety Connect<sup>4,6</sup> offers Destination Assist, eDestination, Automatic Collision Notification, Stolen Vehicle Location, Emergency Assistance Button (SOS) and Enhanced Roadside Assistance<sup>21</sup> services

Pre-Collision System (PCS)<sup>23</sup> and Dynamic Radar Cruise Control<sup>24</sup> Headlamp washers

Bi-Xenon High-Intensity Discharge (HID) headlamps and Adaptive Front Lighting System (AFS)

Rear spoiler

18-in split-five-spoke alloy wheels<sup>12</sup> with all-season or summer tires<sup>12</sup>

Bi-Xenon High-Intensity Discharge (HID) headlamps and Adaptive Front Lighting System (AFS)

Heated and ventilated front seats with perforated leather trim and dark gray bird's-eye maple interior trim

18-in five-spoke alloy wheels 12 with all-season tires or all-season run-flat tires 12,15

\*Please see back cover for more information regarding options/packages.

# STANDARD LUXURY FEATURES

#### LUXURY AND CONVENIENCE

SmartAccess<sup>25,26</sup> with push-button Start/Stop

Dual-zone automatic climate control with interior air filter

(IS 350, IS 350C, ISF include smog sensor and automatic recirculation mode)

Power tilt-and-telescopic steering column (ISC, ISF)

Lexus Memory System to control power driver's seat (except lumbar), outside mirrors and steering wheel (ISF)

Power tilt-and-slide moonroof with one-touch open/close and sliding sunshade (IS sedan, ISF)

Power-retractible folding hardtop (ISC)

Power windows with one-touch auto open/close feature (IS sedan, ISF)

Power windows with front one-touch auto open/close feature (ISC)

Remote-linked window and moonroof opening (if equipped)

Retained accessory power for windows and moonroof (if equipped)

Electrochromic (auto-dimming) inside rearview mirror

Power door locks

Cruise control

Center console with sliding armrest, storage bin, USB and minijack input, and accessory outlet

Front-door storage pockets (foldable on IS sedan, ISF)

 $Home Link \\ ^{\otimes} universal\ transceiver\ to\ operate\ compatible\ garage,\ gate,\ home\ lighting\ and\ home\ security\ systems$ 

Illuminated entry system

Auto on/off projector-beam headlamps with 30-second delay

Dual chrome exhaust tips (IS sedan, ISC)

Quad chrome exhaust tips (ISF)

Rear spoiler (ISF)

Trunk pass-through (IS sedan, ISF)

Carpeted floor mats

#### SEATING AND TRIM

Metallic-finish interior trim (IS sedan, ISC)

Hand-finished aluminized composite interior trim (ISF)

Leather-trimmed interior (perforated on ISF)

Leather-trimmed steering wheel and shift knob

10-way driver's and front passenger's (including lumbar) power seats

Easy-entry power front-passenger seat slide (ISC)

Heated front seats (IS 250 AWD, ISF)

Height-adjustable headrests for all seats with foldable rear headrests (IS sedan and IS F, remote foldable on IS C)

#### AUDIO AND COMMUNICATION

Lexus Premium Sound System with Automatic Sound Levelizer (ASL) and in-dash, single-feed, six-disc CD auto-changer, 13 speakers (IS sedan, ISF), eight-speakers (IS C)

XM® Radio<sup>1,19,27</sup> complimentary 90-day trial subscription

USB and auxiliary iPod  $^{@28}$ /MP3/Windows Media  $^{@}$  Audio (WMA) port

Bluetooth technology<sup>20</sup>

#### INSTRUMENTATION AND CONTROLS

Steering-wheel-mounted audio and display controls

Electroluminescent instrumentation with startup sequence

Illuminated interior electronic trunk-lid and fuel-filler door releases

Lexus Personalized Settings (LPS)  $^{29}$  to customize select electronic functions

# STANDARD SAFETY AND SECURITY FEATURES

#### **ACTIVE SAFETY**

Four-wheel power-assisted disc brakes (Brembo brakes<sup>17</sup> on ISF)

Four-sensor, four-channel Anti-lock Braking System (ABS)

Vehicle Dynamics Integrated Management System (VDIM)<sup>30</sup> with cutoff switch (ISF includes Sport mode)

Traction Control (TRAC)

Brake Assist<sup>14</sup>

Electronic Brakeforce Distribution (EBD)

Direct Tire Pressure Monitor System<sup>31</sup>

Bi-Xenon High-Intensity Discharge (HID) headlamps with dynamic auto-leveling (ISF)

Adaptive Front Lighting System (AFS) (ISF)

Daytime running lights

Integrated foglamps

Water-repellent front-door glass

Variable intermittent windshield wipers with mist cycle

Rear-window defogger with auto-off timer

Power-adjustable outside mirrors with defoggers, puddle lamps and integrated turn indicators  $\,$ 

#### PASSIVE SAFETY

Driver's and front passenger's advanced airbag system (SRS)  $^{32}$  with front passenger's twin-chamber airbag (SRS)  $^{32}$ 

Front seat-mounted side airbags (SRS)  $^{32}$  (enlarged for head and torso protection on ISC)

Front and rear side curtain airbags (SRS)  $^{32}$  (IS sedan, IS F)

Driver's and front passenger's knee airbags (SRS) $^{32}$ 

Three-point seatbelts for all seating positions, pre-tensioners with force limiters for front (all models) and outboard rear seats (IS sedan, IS F)

Automatic Locking Retractor/Emergency Locking Retractor (ALR/ELR) seatbelts for all passenger seating positions. Emergency Locking Retractor (ELR) only for driver's seat

Height-adjustable front shoulder belt anchors (IS sedan, ISF)

Child Restraint Seat (CRS) tether anchor brackets for rear outboard seating positions

Highly rigid body structure with front and rear crumple zones

Side-impact door beams

Reinforcements in pillars

Impact-dissipating upper interior trim (IS sedan, ISF)

Collapsible steering column

#### **SECURITY**

Safety Connect<sup>4,6</sup> offers Automatic Collision Notification, Stolen Vehicle Location, Emergency Assistance Button (SOS) and Enhanced Roadside Assistance<sup>21</sup> services one-year trial subscription


Vehicle theft-deterrent and engine-immobilizer system<sup>26</sup>

Tool kit

First aid kit

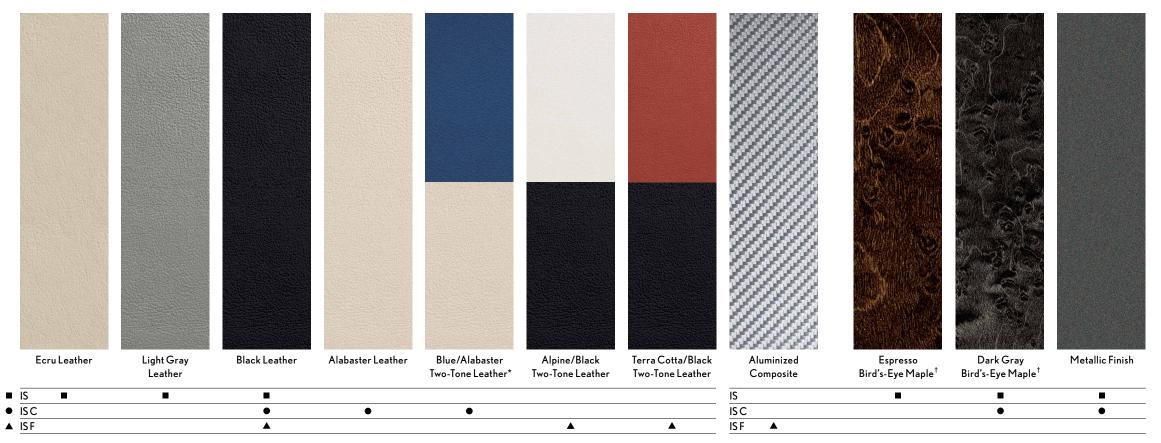


# EXTERIOR COLORS



TRIM





COLOR AVAILABILITY	Ecru	Light Gray	Black	Alabaster	Blue / Alabaster	Alpine / Black TWO-TONE	Terra Cotta / Black
Glacier Frost Mica	•	•	-				
Breakwater Blue Metallic	•	•	•				
Amber Pearl	•						
Truffle Mica	•		•				
Black Sapphire Pearl	•	•	•				
Tungsten Pearl		•	•	•	•		
Smoky Granite Mica		•	■◆▲	•	•	•	•
Obsidian	•	•	■ • ▲	•	•	<b>A</b>	<b>A</b>
Matador Red Mica	•	•	■◆▲	•		•	
Starfire Pearl	•	•	■ • ▲	•	•	<b>A</b>	<b>A</b>
Ultrasonic Blue Mica			• 4	•		•	
Mercury Metallic			<b>A</b>			•	<b>A</b>
Cerulean Blue Metallic			•	•			
Aluminized Composite			<b>A</b>			•	•
Espresso Bird's-Eye Maple†	-						
Dark Gray Bird's-Eye Maple†		-	-	•	•		
Metallic Finish	•			•			

Four-year/50,000-mile Lexus Limited Warranty. Six-year/70,000-mile Powertrain Warranty. Six-year/unlimited-mileage Corrosion Perforation Warranty. All warranties with zero deductible. See the IS, IS C or IS F Warranty and Services Guides at your Lexus dealer for details.

1. The Navigation System is designed to assist in locating an address or point of interest. XM Radio, XM NavTraffic, XM NavWeather and XM Sports and Stocks require a monthly service fee and hardware. XM NavTraffic is designed to provide real-time traffic or alternative routes of travel; XM NavWeather is designed to provide real-time weather and forecasting information in your general vicinity and along your route of travel. Discrepancies may be encountered between the system and your actual location. Road system and weather changes may affect the accuracy of the information provided. Rely on your common sense to decide whether to follow a specified route. Detailed coverage not available in every city or roadway. Periodic Navigation updates available at an additional cost. Please see your Navigation System Owner's Manual for further details. 2. Class based on Luxury Coupe, Hardtop Convertible segmentation, retractable hardtop competitors. 3. Mark Levinson is a registered trademark of Harman International Industries, Inc. 4. Available beginning Fall 2009 on select Lexus models. Contact with the Lexus Enform response center is dependent upon the telematics device being in operative condition, cellular connection availability and GPS satellite signal reception, which can limit the ability to reach the response center or receive support. Enrollment and Telematics Subscription Service Agreement required. One-year trial subscription available only with new purchase of Lexus Enform-equipped vehicles. A variety of subscription terms is available; charges vary by subscription term selected. 5. Lexus Enform premium services Destination Assist and eDestination will function in the contiguous United States and Washington, D.C. These services may also function in Hawaii and limited areas of Alaska for vehicles that contain map data for those states. They will not function in Canada or in other countries outside the United States. 6. Safety Connect services will function in the United States, including Hawaii and Alaska, and in Canada. The services will not function outside of the United States in countries other than Canada. 7. Ratings achieved using the required premium unleaded gasoline with an octane rating of 91 or higher. If premium fuel is not used, performance will decrease. 8. Performance figures are for comparison only and were obtained with prototype vehicles by professional drivers using special safety equipment and procedures. Do not attempt. 9. F-Sport Performance Accessories are aftermarket parts and are not Genuine Lexus Parts and, therefore, may not be used in any application that requires the use of Genuine Lexus Parts. F-Sport Performance Accessories installed by dealer are warranted for 12 months from the date of installation or for the balance of the new-car warranty in force at the date of installation, whichever is greater, when installed by an authorized Lexus dealer. F-Sport Performance Accessories installed by anyone other than an authorized Lexus dealer are warranted for 12 months from the date of purchase only, and the warranty coverage is limited to the replacement value of the F-Sport Accessory. These warranties do not cover maintenance fees such as noise, vibration, cosmetic conditions and other deterioration caused by normal wear and tear. Part failure caused by improper installation by anyone other than an authorized Lexus dealer may void the F-Sport Accessory warranty, the new-vehicle warranty or both. F-Sport is a trademark of Toyota Motor Corporation. Products available through participating Lexus dealers. 10. With either the Front- or Rear-Brake Upgrade, the compact spare tire cannot be used. In the event of a flat, the tire must be repaired or replaced. **11.** The air intake system has an aftermarket emission certificate only and cannot be sold or financed with a new vehicle. **12.** 17-in, 18-in or 19-in performance tires are expected to experience greater tire wear than conventional tires. Tire life may be substantially less than 20,000 miles (17-in) or 15,000 miles (18-in and 19-in), depending on driving conditions. **13.** 2010 EPA-estimated mileage. Actual mileage will vary. 14. Brake Assist is designed to help the driver take full advantage of the benefits of ABS. It is not a substitute for safe driving practices. Braking effectiveness also depends on proper brake-system maintenance and tire and road conditions. 15. Run-flat tire technology is designed for limited emergency use only. If air pressure is lost, vehicle speed must remain below 55 miles per hour; cornering, braking and accelerating must be done with extreme caution; and the tire should be replaced within 100 miles. Please see your Lexus dealer for details. 16. TORSEN® is a registered trademark of Zexel Torsen, Inc. 17. High-friction brakes require periodic inspection and measurement as outlined in the Warranty and Services Guide. The pads and rotors are expected to experience greater wear than conventional brakes. Pad life may be less than 20,000 miles, and brake rotor life may be less than 50,000 miles, depending on driving conditions. 18. The backup camera does not provide a comprehensive view of the rear area of the vehicle. You should also look around outside your vehicle and use your mirrors to confirm rearward clearance. Cold weather will limit effectiveness and view may become cloudy. **19.** XM NavTraffic and XM NavWeather each require a separate XM subscription. XM Sports and Stocks is available with an XM Radio subscription. After a 90day complimentary trial, you must set up the appropriate XM subscription(s) to continue receiving these services. The XM NavTraffic, XM NavWeather and XM Sports and Stocks services are available in the 48 contiguous United States and D.C. For details about the XM service coverage areas, visit www. xmradio.com or call the XM Listener Care Center at 1-877-515-3987. To receive XM NavTraffic, XM NavWeather and XM Sports and Stocks services, XM service must be activated. To activate the service, call the XM Listener Care Center. Subscriptions are governed by the XM Customer Agreement available at xmradio.com/serviceterms. XM Radio fees, services and programming are subject to change. 20. The Bluetooth technology phones listed on lexus.com have been tested for compatibility with Lexus vehicles. Performance will vary based on phone software version, coverage and your wireless carrier. Phones are warranted by their manufacturer, not Lexus. 21. Coverage only available in the continental U.S. and Canada. Please see your local Lexus dealer for details on our Enhanced Roadside Assistance program. 22. Continuous average power, all channels driven, at less than 0.1% THD; 20-20,000 Hz. 23. The Pre-Collision System is designed to help reduce the crash speed and damage in certain frontal collisions only. It is not a collision-avoidance system and is not a substitute for safe and attentive driving. System effectiveness depends on many factors, such as speed, driver input and road conditions. Please see your Owner's Manual for further information. 24. Dynamic Radar Cruise Control is designed to assist the driver and is not a substitute for safe and attentive driving practices. Please see your Owner's Manual for important instructions and cautions. 25. The Smart Access system may interfere with some pacemakers or cardiac defibrillators. If you have one of these medical devices, please talk to your doctor to see if you should deactivate this system. 26. The engine immobilizer is a state-of-the-art anti-theft system. When you insert your key into the ignition switch or bring a SmartAccess fob into the vehicle, the key transmits an electronic code to the vehicle. The engine will only start if the code in the transponder chip inside the key or SmartAccess fob matches the code in the vehicle's immobilizer. Because the transponder chip is embedded in the key or SmartAccess fob, it can be costly to replace. If you lose a key or Smart Access fob, your Lexus dealer can help. Alternatively, you can find a qualified independent locksmith to perform high-security key services by consulting your local Yellow Pages or by contacting www.aloa.org. 27. Functioning XM Radio requires a monthly service fee. Please see your Lexus dealer for further details. Reception of the satellite signal may vary depending on location. All fees and programming subject to change. Subscriptions are governed by the XM Customer Agreement available at xmradio.com/serviceterms. Available only in the 48 contiguous United States and D.C. 28. iPod is a registered trademark of Apple Inc. All rights reserved. 29. The Lexus Personalized Settings (LPS) Program is a one-time, complimentary offer for new vehicles for the first 12 months from the date the vehicle is sold. Please see your Lexus dealer for more information. 30. Vehicle Stability Control (VSC) and Vehicle Dynamics Integrated Management (VDIM) are electronic systems designed to help the driver maintain vehicle control under adverse conditions. They are not substitutes for safe driving practices. Factors including speed, road conditions and driver steering input can all affect whether VSC or VDIM will be effective in preventing a loss of control. Please see your Owner's Manual for further details. 31. The Tire Pressure Monitor alerts the driver when tire pressure is critically low. For optimal tire wear and performance, tire pressure should be checked regularly with a gauge; do not rely solely on the monitor system. Please see your Owner's Manual for details. 32. All the airbag (AB) systems are Supplemental Restraint Systems. All ABs (if installed) are designed to inflate only under certain conditions and in certain types of severe collisions: frontal and knee ABs typically inflate in frontal collisions; side and side curtain ABs in side collisions; Roll-Sensing Curtain ABs at a severe tilt degree, roll or lateral G-force. In all other accidents, the ABs will not inflate. To decrease the risk of injury from an inflating AB, always wear seatbelts, sit upright in the middle of the seat as far back as possible and do not lean against the door. Do not put objects in front of an AB or around the seatback. Do not use a rearward-facing child seat in any front passenger seat. The force of an inflating AB may cause serious injury or death. Please see your Owner's Manual for further information/warnings. 33. Currently available PPO. Ask your Dealer Sales Consultant for vehicle application.

\*Lexus strives to build vehicles to match customer interest, and thus they typically are built with popular options and option packages. Not all options/ packages are available separately, and some may not be available in all regions of the country. See lexus.com for information about options/packages commonly available in your area. If you would prefer a vehicle without any or with different options, contact your dealer to check for current availability or the possibility of placing a special order. Specifications, features, equipment, technical data, performance figures, options, and color and trim are based upon information available at time of printing, are subject to change without notice, are for mainland U.S.A. vehicles only. Some vehicles shown with available equipment. See your Lexus dealer for details. Lexus reminds you to wear seatbelts, secure children in rear seat, obey all traffic laws and drive responsibly. For more information, call 800-USA-LEXUS (872-5398) or visit lexus.com. To learn more about your financing options, contact your Lexus dealer or call Lexus Financial Services at 800-874-7050.



